

Western Blotting Products

A Complete Source for All Your Blotting Needs



A History of Innovation and Leadership

A pioneer of western blotting apparatus, Bio-Rad has come to be considered the industry leader in innovative and powerful blotting equipment.

Decades of experience, combined with Bio-Rad's traditional high-quality standards, ensure western blotting success — your proteins will be transferred reproducibly every time.

From protein transfer through detection, Bio-Rad is the obvious choice for all of your western blotting needs.

Turn to Bio-Rad for:

- Gel blotting equipment for a variety of gel sizes
- Microfiltration devices
- Multiple sample screening devices
- Membranes to accommodate every binding requirement
- Protein standards and colorimetric and chemiluminescent detection reagents


The Mini Trans-Blot® Cell

Ideal for quick, efficient electrophoretic transfer of mini format gels

The Mini Trans-Blot cell is the perfect complement to the Mini-PROTEAN 3 vertical electrophoresis system.

- Transfers two mini format (7.5 x 10 cm) gels in as little as 1 hour
- Unique Bio-Ice[™] cooling unit prevents buffer depletion during high-intensity transfers
- Cell performs low-intensity transfers by running at low voltage overnight
- Sturdy molded design protects platinum wire electrodes from breaking

The modular electrode assembly is compatible with the Mini-PROTEAN $^{\circledR}$ 3 vertical electrophoresis cell.



Transfer type: Tank Blotting area: 7.5 x 10 cm # of cassettes: 2

Buffer requirement: 450 ml Electrode distance: 4 cm Transfer time: 60 min Cooling: Bio-Ice cooling unit




Mini-PROTEAN® II Multiscreen Apparatus

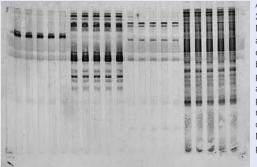
The innovative screening accessory for your Mini Trans-Blot cell




Screen up to 40 different antibodies or sera quickly and efficiently, without having to cut a western blot into individual strips.

- Perform precise side-by-side comparisons from a single blot
- Titer antibodies quickly without cutting strips
- Screen one or two 7 x 8 cm blots in the two separate, detachable sample templates
- Reduce use of expensive primary antibodies; the multiscreen apparatus requires only 600 µl of solution per channel





A western blot was screened with 20 antibody samples using the Mini-PROTEAN II multiscreen apparatus. Human serum was electrophoresed in a mini gel, blotted to nitrocellulose, and probed with various rabbit antibodies to human serum proteins. Bio-Rad's goat antirabbit AP conjugate and color development reagents, BCIP and NBT, were used to visualize the positive antigens.



Criterion tank with

overflow chambers

The Criterion™ Blotter

The ultimate combination of blotting efficiency and flexibility in a unit that is incredibly easy to use

The Criterion blotter, part of the Criterion precast gel system, contains closely spaced electrodes for maximum field strength and provides excellent, efficient transfer in under an hour.

- Designed to blot 2 Criterion gels (9.4 x 15 cm) in a single run; also accommodates 4 Mini-PROTEAN 3 or Ready Gel® precast gels
- electrodes or plate electrodes for more rapid, efficient transfers

- Sealed ice block or optional cooling coil prevents buffer depletion during high-intensity transfers
- Assembly tray and roller facilitate gel soaking and sandwich assembly and ensure correct orientation of gel and blot

• Offers a choice of economical wire Color-coded, easy-lock cassettes with handles Optional cooling coil Sealed ice block Included assembly tray Platinum wire and roller electrodes

> Platinum-coated titanium and stainless-steel plate electrodes

Transfer type: Tank Blotting area: 9.4 x 15 cm # of cassettes: 2 Buffer requirement: 1.3 L Electrode distance: 4.3 cm

Transfer time: 30 min (plate electrodes) 60 min (wire electrodes)

Cooling: Sealed ice block and/or cooling coil

The Trans-Blot® Cell

The ideal choice for a wide variety of blotting applications

The Trans-Blot cell represents the flexibility and efficiency of a truly versatile tank transfer system.

- Transfer of up to three 16 x 20 cm gels or up to 12 mini format gels simultaneously
- Flexible electrode placement and variable power conditions allow standard or high-intensity transfers
 - Move the electrode cards voltage settings for fast, high-intensity transfers

- Maintain constant buffer temperature and prevent buffer depletion with the super cooling coil
- Choose durable plate electrodes for higher current densities and faster, more efficient transfer of even high molecular weight proteins, or more economical wire electrodes



Transfer type: Tank Blotting area: 16 x 20 cm

of cassettes: 1 for high-intensity transfer

2 with cooling 3 without cooling

Buffer requirement: 2.5 L

Electrode distance: Flexible; 2 positions,

4 and 8 cm

Transfer time: 30 min (plate electrodes)

60 min (wire electrodes)

Cooling: Super cooling coil





The Trans-Blot® Plus Cell

A versatile, powerful large-format blotting apparatus

The Trans-Blot Plus cell is the perfect blotter to use with the large format gels run in Bio-Rad's PROTEAN® II XL and PROTEAN® Plus Dodeca[™] cells

- Performs high-quality, efficient transfers of up to three large format (26.5 x 28 cm) gels, 12 Criterion precast gels, or 27 Mini-PROTEAN 3 or Ready Gel precast gels in as little as 30 minutes
- Plate electrodes create a highstrength electrical field with high current densities to produce faster,

- 3 variable electrode placements offer a range of transfer conditions
- Innovative cassette design facilitates assembly and ensures even, tight contact between gel and membrane for uniform transfers
- Temperature regulation with the super cooling coil and a refrigerated circulator — ideal for native enzyme or high-intensity transfers and for minimizing buffer depletion during extended transfers
- Roller facilitates sandwich assembly, eliminating bubbles and ensuring tight contact between gel and membrane
- Optional assembly tray designed for large format gels and the Trans-Blot Plus cell gel holder cassettes — facilitates cassette assembly

and membrane surface



Transfer type: Tank Blotting area: 26.5 x 28 cm

of cassettes: 3 Buffer requirement: 10-12 L

Electrode distance: Flexible; 3 positions, 4, 7, and 10 cm

Transfer time: 15-60 min Cooling: Super cooling coil


The Trans-Blot® SD Semi-Dry Cell

Transfers at top speed

The workhorse of blotting equipment, the Trans-Blot SD is an ideal choice when you want fast routine qualitative blotting results.

- Requires minimal buffer volumes
- Achieves fast transfers with the highest possible field strength of any blotting apparatus due to closely set electrodes
- Performs DNA or RNA transfers from agarose gels with plastic support frame
- Transfers large or small gels





Transfer type: Semi-dry
Blotting area: 24 x 16 cm
of cassettes: Not applicable
Buffer requirement: <200 ml
Electrode distance: Determined by sandwich thickness

Transfer time: 15–60 min **Cooling:** Not applicable

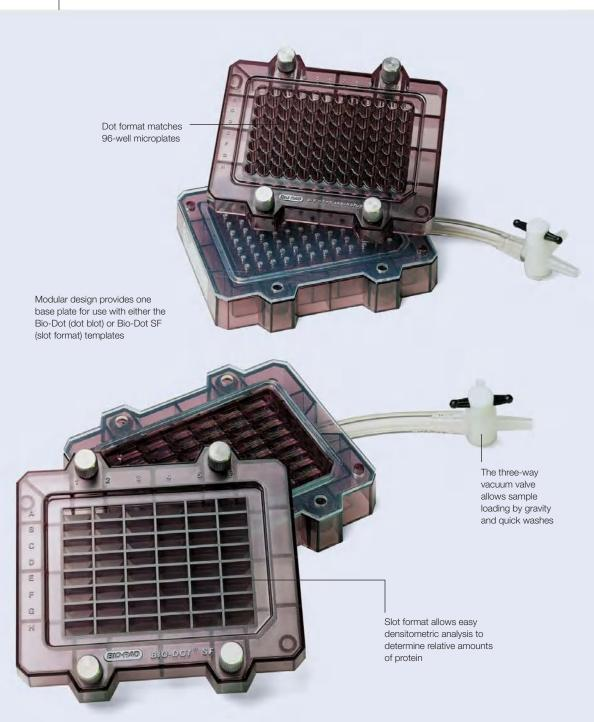


Bio-Dot® and Bio-Dot SF Microfiltration Apparatus

Quick, reproducible screening of multiple samples

Bio-Dot and Bio-Dot SF (slot format) microfiltration units provide easy, reproducible methods for binding proteins and nucleic acids in free solution to membranes.

- Quickly screen solutions for your protein of interest
- Eliminate cross-contamination between sample wells with patented sealing gaskets; no troublesome O-rings to replace
- Easily sterilize the Bio-Dot and Bio-Dot SF units by autoclaving or chemical treatment to remove RNases





Multiple sample comparisons are simplified with the Bio-Dot and Bio-Dot SF microfiltration units. Antigen (human transferrin, 0.1–10 ng) was applied to nitrocellulose using the Bio-Dot (top) and Bio-Dot SF (bottom) apparatus. The membranes were then incubated with rabbit anti-human transferrin, followed by Bio-Rad's goat anti-rabbit AP conjugate and color development reagents, BCIP and NBT.

A Complete Line of Blotting Apparatus

Which best suits your needs?

Bio-Rad offers a complete line of apparatus for the transfer of proteins from gels or from solution.

Electrophoretic Transfer Systems for Transfer of Proteins From Gels

Tank transfer systems are recommended for most routine protein work and offer flexibility in choosing voltage settings, blotting times, and cooling requirements. Tank transfer systems provide efficient and quantitative protein transfers over a broad molecular weight range.

Semi-dry transfers are rapid, high-intensity transfers best suited for mid-range proteins (10–100 kD); use of a discontinuous buffer system enhances transfer of high molecular weight proteins.



		Tank Transfer			Semi-Dry Transfer	
		Mini Trans-Blot Cell	Criterion Blotter	Trans-Blot Cell	Trans-Blot Plus Cell	Trans-Blot SD Cell
Blotting area		7.5 x 10 cm	9.4 x 15 cm	16 x 20 cm	26.5 x 28 cm	24 x 16 cm
Transfer Parameter	rs					
# of cassettes		2	2	for high-intensity transfer with cooling without cooling	3	Not applicable
Buffer requirement		450 ml	1.3 L	2.5 L	10–12 L	<200 ml
Electrode distance		4 cm	4.3 cm	Flexible; 2 positions, 4 and 8 cm	Flexible; 3 positions, 4, 7 and 10 cm	Determined by sandwich thickness
Transfer time (high-intensity)		60 min	30 min (plate electrodes) 60 min (wire electrodes)	30 min (plate electrodes) 60 min (wire electrodes)	15–60 min	15–60 minutes
Cooling		Bio-Ice cooling unit	Sealed ice block and/or cooling coil	Super cooling coil	Super cooling coil	Not applicable
Gel Capacity						
PROTEAN Plus Dodeca cell	25.6 x 23 cm 25 x 20.5 cm 20 x 20.5 cm 19.9 x 17.5 cm 18.3 x 19.3 cm	_ _ _ _	_ _ _ _		1 gel per cassette 3 cassettes	— — 1 (2 with stacking) 1 (2 with stacking)
PROTEAN II XL cell	18.5 x 20 cm	_	_	-	1 gel per cassette 3 cassettes	_
PROTEAN II xi cell	16 x 20 cm 16 x 16 cm	_ _ _		1 gel per cassette Standard transfer: 3 cassettes High-intensity transfer: 1 cassette	1 gel per cassette 3 cassettes	1 (2 with stacking) 1 (2 with stacking)
Criterion cell	13.3 x 8.7 cm	_ _ _	1 gel per cassette 2 cassettes	2 gels per cassette Standard transfer: 3 cassettes High-intensity transfer: 1 cassette	4 gels per cassette 3 cassettes	3 side-by-side
Mini-PROTEAN 3 cell	8.3 x 7.3 cm 8.6 x 6.8 cm	1 gel per cassette 2 cassettes	2 gels per cassette 2 cassettes	4 gels per cassette Standard transfer: 3 cassettes High-intensity transfer: 1 cassette	9 gels per cassette 3 cassettes	4 side-by-side 4 side-by-side



Microfiltration Devices for Transfer of Proteins in Solution

Microfiltration, or dot-blotting devices, are used to determine working conditions for a new blotting assay or in any other situation where the resolving power of gel electrophoresis is not needed.

	Bio-Dot	Bio-Dot SF
Format	Dot blot	Slot
Samples	96-well 8 x 12 format	48-well 6 x 8 format
Sample volume	50–600 ml	50–500 ml
Well size	3 mm diameter	7 x 0.75 mm
Quantitation with densitometer	Yes, but Bio-Dot SF recommended	Yes
Overnight incubations	Yes	No
Membrane size	9 x 12 cm	9 x 12 cm

For more details on western blotting products, contact your local Bio-Rad sales representative.

Bio-Rad offers technical support for all your blotting questions, including the popular **Protein Blotting Guide**, a complete resource for technical questions, theory, and applications.

Other Bio-Rad bulletins you may find helpful:

- **1529** Western Blotting Troubleshooter
- 2134 Increased Transfer Efficiency
 Using a Discontinuous Buffer
 System With the Trans-Blot SD Cell
- 1714 DNA/RNA Blotting With the Trans-Blot SD Semi-Dry Electrophoretic Transfer Cell
- 1787 Wall Chart: Protein
 Standards for Electrophoresis
 and Blotting
- 1600 Maximize Sensitivity
 With the Amplified
 Alkaline Phosphatase
 Immun-Blot® Assay Kit



Ordering Information

Catalog # Description



Mini Trans-Blot Cell and Systems

170-3930 Mini Trans-Blot Electrophoretic Transfer Cell, includes 2 gel holder cassettes, 4 fiber pads, modular electrode assembly, Bio-Ice cooling unit. lower buffer tank, lid with power cables, instructions

Mini Trans-Blot Module, without lower buffer tank and lid
 Mini Trans-Blot Cell and PowerPac Basic Power Supply
 Mini Trans-Blot Cell and PowerPac HC Power Supply



Criterion Blotter and Systems

170-4070 Criterion Blotter With Plate Electrodes, includes cell assembled with plate electrodes, lid with cables, 2 Criterion gel holder cassettes, 4 fiber pads, 1 pack precut blot absorbent filter paper, gel/blot assembly tray, roller, sealed ice block, instructions

170-4071 Criterion Blotter With Wire Electrodes, includes cell assembled with plate electrodes, lid with cables, 2 Criterion gel holder cassettes, 4 fiber pads, 1 pack precut blot absorbent filter paper, gel/blot assembly tray, roller, sealed ice block, instructions

165-6024 Criterion Gel/Plate Blotter System, includes Criterion cell and Criterion blotter with plate electrodes

165-6025 Criterion Gel/Wire Blotter System, includes Criterion cell and Criterion blotter with plate electrodes

170-3872 Criterion Blotter With Plate Electrodes and PowerPac HC Power Supply

170-3874 Criterion Blotter With Wire Electrodes and PowerPac HC Power Supply

170-4076 Optional Criterion Blotter Cooling Coil



Trans-Blot Cell and Systems

170-3939 Trans-Blot Cell With Plate Electrodes and Super Cooling Coil, includes 2 gel holder cassettes, buffer tank, lid with power cables, 4 fiber pads, 1 package of precut blot absorbent filter paper

170-3853 Trans-Blot Cell With Plate Electrodes, Super Cooling Coil, and PowerPac HC Power Supply

170-3946 Trans-Blot Cell With Plate Electrodes, includes 2 gel holder cassettes, buffer tank, lid with power cables, 4 fiber pads, 1 pack precut blot absorbent filter paper

170-3850 Trans-Blot Cell With Plate Electrodes and PowerPac HC Power Supply

170-3910 Trans-Blot Cell With Wire Electrodes, includes 2 gel holder cassettes, buffer tank, lid with power cables, 4 fiber pads, 1 pack precut blot absorbent filter paper

170-3825 Trans-Blot Cell With Wire Electrodes, and PowerPac HC Power Supply

Catalog # Description



Trans-Blot Plus Cell

170-3990 Trans-Blot Plus Cell With Plate Electrodes and Super Cooling Coil, includes 3 gel holder cassettes, buffer tank, lid with power cables, 6 fiber pads, 1 pack blot absorbent paper (26.5 x 28 cm; 30 sheets), roller, stirbar

170-3991 Trans-Blot Plus Cell and PowerPac HC Power Supply170-3992 Trans-Blot Plus Cell and PowerPac Universal Power Supply



Trans-Blot SD Semi-Dry Cell and Systems

170-3940 Trans-Blot SD Semi-Dry Electrophoretic Transfer Cell, complete unit
 170-3848 Trans-Blot SD Cell and PowerPac HC Power Supply, 100–120/220–240 V
 170-3849 Trans-Blot SD Cell and PowerPac Universal Power Supply, 100–120/220–240 V



Bio-Dot/Bio-Dot Slot Format

170-3938 Bio-Dot Microfiltration System, includes Bio-Dot (170-6545) and Bio-Dot SF (170-6543) templates, vacuum manifold base, gasket support plates, gaskets

170-6545 Bio-Dot Apparatus, includes Bio-Dot sample template, vacuum manifold base, gasket support plate, gasket

170-6547 Bio-Dot Module, without vacuum manifold base, for conversion of Bio-Dot SF to Bio-Dot apparatus

170-6542 Bio-Dot SF Apparatus, includes Bio-Dot SF sample template, vacuum manifold base, gasket support plate, gasket, filter paper

170-6543 Bio-Dot SF Module, without vacuum manifold base, for conversion of Bio-Dot to Bio-Dot SF apparatus



Mini-PROTEAN II Multiscreen Apparatus

170-4017 Mini-PROTEAN II Multiscreen Apparatus, includes 2 sample templates, 2 gaskets, base plate