



PATHOLOGY, BLOOD AND TRANSPLANT SCIENCES

Model Ranges: MBR Blood Bank Refrigerators MPR Pharmaceutical Refrigerators Biomedical &Plasma Freezers VIP Series ULT Freezers Cryogenic Freezers MIR Cooled Incubators IncuSafe Cell Culture Incubators PHCbi products provide the ideal environments for the storage of blood and blood products, cells and tissues for transplant sciences and in the research and support of new generation therapies and treatments.





PHCbi Solutions offer:

Precise uniform<u>ity</u>

Temperature stability

Micro-processor based controller

Quiet, reliable compressors

Sample safety

Energy savings

Alarms & Monitoring

CFC-Free

Ergonomic design

Service and support



Innovative solutions for Pathology, Blood and Transplant Sciences

Table of Contents

MBR Blood Bank Refrigerators

Dedicated storage for biomedical samples





Find the right laboratory equipment for your needs	4
MBR Blood Bank Refrigerators	6
MPR Pharmaceutical Refrigerators	8
Biomedical & Plasma Freezers (-30°C / -40°C)	11
TwinGuard & VIP ECO freezers (-86°C)	14
Cryogenic Freezers (-150°C)	18
CBS Isothermal Freezers (-190°C)	19
MIR Cooled Incubators	20
IncuSafe CO ₂ Incubators	21
Validation	24

Find the right laboratory



Blood Bank Refrigerators 4°C Refrigerators

Robust design for safest storage of whole blood

- Liquid-loaded monitor bottles designed to mimic the shape and thermal properties of blood bags.
- Stable temperature control.
- Designed to minimise cold-air loss, even with frequent door openings.
- Certified as a Class IIa Medical Device.

Plasma & Biomedical Freezers

-30°C / -40°C Freezers

The ideal freezing environment for the preservation of fresh frozen plasma

- Low running costs.
- More efficient cooling due to a high latent heat of evaporation.
- Direct cooling system for uniform temperature control.
- Full-height storage containers on each shelf.
- Double outer doors.
- Low environmental impact.



TwinGuard Freezers

-86°C Ultra-low Freezers

The safest ultra-low temperature freezers for the storage of high value samples

- Dual Cooling refrigeration system for ultimate sample protection.
- Intelligent 'ECO mode' operation results in lower running costs.
- Vacuum release port for improved accessibility.
- VIP PLUS insulation: technology that maximises storage capacity.
- Quiet operation.
- User-friendly filter-less design.

pHcbi

equipment for your needs



Cryogenic Freezers

Cooled Incubators

Wide temperature range

CO₂ Incubators Incubators from 49 litres to 851 litres

The most uniform storage temperatures for cryopreservation solutions

- No cross contamination.
- Safe and convenient usability.
- Specially designed cascade refrigeration system.
- Standard LN₂ back-up.
- Low operational costs.
- Convenient control with LCD panel.
- Saves costs on LN₂.


All-round performance

- Prevention of media drying because of unique fan positioning.
- Programmable operation.
- Wide temperature range from -10°C to +60°C with excellent uniformity.
- Precise temperature control for accurate, repeatable conditions.
- Comprehensive alarm system.
- Glass door.

Optimising cell culture outcomes and reproducibility

- Integrated shelf-supports.
- Full-colour LCD touch screen.
- USB port.
- Excellent control of CO₂ and temperature.
- Dew stick prevents condensation.
- Removable, easy-to-clean, humidifying pan.
- Certified as a Class IIa Medical Device.

5



MBR Blood Bank Refrigerators



MBR Blood Bank Refrigerators provide the ideal +4°C environment for safe and reliable storage of whole blood. These are designed to create stable, reliable temperature control pre-set to 4°C with precise topto-bottom temperature uniformity. The refrigerators feature a highly efficient refrigeration system that provides superior temperature recovery, rapid cooling, and quiet performance.

STABLE TEMPERATURE CONTROL

Temperature is controlled by two sensors located in the liquid-loaded monitor bottles, which are in the shape of a blood bag.

- Two thermistor sensors for constantly monitoring the temperature in both the upper and lower part of the chamber.
- Microprocessor control ensures the most accurate temperature control available.
- Multi air-flow plenum system ensures excellent temperature uniformity in larger capacity models. (MBR-704GR, MBR-1405GR).
- Temperature-maintained defrost, designed with thermal sensors and heaters on the evaporator.

MEDICAL DEVICE DIRECTIVE

PHCbi's MBR-305GR-PE and MBR-705GR-PE Blood Bank Refrigerators are certified as a Class IIa Medical Device (93/42/EEC and 2007/47/EC) for medical purposes.



Model: MBR-305GR-PE

TEMPERATURE VARIATIONS PREVENTED

MBR series are designed to minimize cold air loss even with frequent door openings.

- Seperated transparant inner doors minimize the chamber air leakage during door openings.
- Foamed-in-place insulation in the walls and magnetic sealed outer doors with double-pane glass window prevent chamber air leakage.
- Large air circulation fan enables rapid temperature recovery after door openings.

USER FRIENDLY DESIGN

- Selectable storage system to suit user needs.
- Fluorescent interior lamp with ON/OFF switch and a large view window in the outer door provide a clear view of stored items.
- Digital display is easy to see, and can be calibrated through the control panel.

Audible and flashing LED Visual alarms

Audible and flashing LED visual alarms with remote alarm sounds, in case of power failure, high or low temperature condition, or during any thermal sensor abnormality.

ALARM AND SAFETY FUNCTIONS

To ensure the safety of critical blood supplies MBR series provide the following safety functions.

- Audible and flashing LED visual alarms with remote alarm contacts, in the event of power failure, high or low temperature condition, or due to thermal sensor abnormality.
- Door alarm and key lock are standard features.
- Re-activating buzzer, lamp and remote alarm contact. (30min. after buzzer stops).
- Built-in temperature recorder.

Stable Temperature Control

Two thermistor sensors constantly monitor the temperature in both the upper and lower part of the chamber. The sensors are located in the liquid loaded monitor bottles, which are in the shape of a blood bag to accurately simulate product temperature.



ar





In the Biomedical field they provide effective storage of critical and high value supplies, samples, reagents and test kits.

ADJUSTABLE SHELVES (MPR-721/1411)

The shelves can be arranged to accommodate all types of samples. The "R" models are fitted with pullout drawers. With a profile of 100mm and 530mm front to back, these drawers are deep enough to hold large bottles or reagent kits.

POWERFUL REFRIGERATION

To cope with frequent door openings, Pharmaceutical refrigerators are equipped with powerful, hermetically sealed compressors.

STANDARD ALARM & SAFETY FEATURES

Pharmaceutical refrigerators are fitted with buzzers and flashing lights to warn of high and low temperature problems. In the event of an irregular rise in cabinet temperature, the heater automatically shuts off and forced air circulation brings the temperature down.

TEMPERATURE STABILITY

PHCbi's temperature control system with thermistor monitor and microprocessor control reliably maintains cabinet temperature at the set level and is unaffected by ambient temperature. Forced air circulation ensures that the cabinet temperature returns to the set point quickly after door openings.

Model: MPR-721-PE

Dedicated storage for biomedical samples

HFC REFRIGERANT & CFC FREE INSULATION

PHCbi biomedical equipment is designed for low environmental impact. The MPR-721 and 1411 series use HFC refrigerant, and the foamed-in-place insulation is also CFC free.

LARGE FANS

The 120mm diameter fan ensures an even temperature throughout the cabinet (MPR-1411/R models have a double flow system with two fans). Heat spots from powered test apparatus are minimized and pull-down characteristics after door openings are outstanding.





Adjustable shelves (MPR-721/1411) The height adjustable shelves can be arranged to accommodate a variety of sample types and specimen racks. Drawer type (MPR-721R/1411R) The "R" models are fitted with pull-out drawers. With a profile of 100mm and 530mm front to back, these drawers are deep enough to hold large bottles or reagent kits. They also allow convenient, space-efficient storage and management of patient medications and other items.



MICROPROCESSOR CONTROLLED

An electronic sensor accurately monitors chamber temperature and feeds the information to the microprocessor for precise control at preset temperature. Fans ensure gentle air circulation to provide

uniform top to bottom temperature control after frequent door openings. PHCbi's easily calibrated, reliable and stable controls make validation easier.

ERGONOMIC DESIGN

The ergonomic design of the MPR series pharmaceutical refrigerators provides a clear view of stored items through the large framed



The slim profile allows for easyreach retrieval of your products. Users can choose from two types to suit their needs; one with all wire shelves or one with sliding racks on one side.

Safe and reliable sample storage



Visual LED Alarm Alerts

Audible and flashing LED visual alarms alert you to the unlikely event of either a high or low temperature condition. An over-shooting prevention circuit automatically switches off the fan motor or heater, if the inside temperature rises abnormally.

Easy to read digital display

Temperature readings are displayed in gradients of 1°C for configurable temperatures ranging from 2° to 14°C.

Cabinet Construction:

View window door design with protective film for safety. Key locked doors. Black out glass design is optional.

Plenums Direct Airflow:

PHCbi's plenum design features uniform cold air flow distribution throughout the chamber to ensure temperature uniformity – essential for validated storage requirements.

Model: MPR-514R-PE

Biomedical ECO -40°C Plasma Freezer

The MDF-U5412H-PE provides an ideal freezing environment for the preservation of blood plasma, vaccines, test samples, and other biological specimens. The Biomedical Eco Series freezers with natural refrigerants minimise energy consumption, reduce environmental impact and save money while providing superior stability and uniformity. A comprehensive alarm system and Class IIa Medical Device Certification ensure this freezer provides unsurpassed reliability and sample security.

C E 0123

The MDF-U5412H-PE is certified as a Class IIa Medical Device (93/42/EEC and 2007/47/EC) for medical purposes of storing cells, DNA and/or frozen plasma (For EU countries only)



рнсы

471

LARGE STORAGE CAPACITY

• 300ml Fresh frozen plasma bag x 280 pieces.

RELIABLE SAMPLE SECURITY

- A comprehensive visual and audible alarm system with remote alarm contacts ensures users are aware of any abnormalities and can take appropriate actions.
- Self-diagnostic system.
- Standard door lock allows a padlock to be fitted for extra security.
- An access port allows external temperature monitoring with the use of a probe, or an optional temperature chart recorder can be added.

STABLE & UNIFORM TEMPERATURE DESIGN

- Double outer doors.
- Full-height storage containers on each shelf.
- Cooling tubes under every shelf.
- Direct cooling system for uniform temperature control.
- Manual defrost ensures a stable environment with no large temperature.

NATURAL HYDROCARBON (HC) REFRIGERANTS

- More efficient cooling due to a high latent heat of evaporation.
- Greater energy efficiency.
- Up to 28% reduction in power consumption and running costs.
- Exceptionally low global warming potential.
- Better for the environment.

USER FRIENDLY DESIGN

Built-in door latch for each door.
Easy calibration through the control panel.

Model: MDF-U5412H-PE



Biomedical -30°C/-40°C Freezers

STABLE TEMPERATURE CONTROL

The MDF-U731M provides precise and uniform storage temperatures regardless of ambient conditions through microprocessor temperature control.

ENERGY-SAVING OPERATION

The specially designed compressor results in an energysaving medical freezer with superior cooling and quiet operation.

> Microprocessor controls: Configure temperature setpoints, alarms, monitoring, and diagnostic functions through a digital display.

Sample storage freezer bins: For all PHCbi -30°C & -40°C freezers a wide variety of storage solutions are available. From shelves to racks and / or bins.

MANUAL DEFROST

Manual defrost freezers provide stable temperature control and do not exhibit the transient temperature increases that can be associated with auto-defrost type freezers. The MDF-U731M is therefore ideal for storing your important, temperature-sensitive samples.

STURDY CABINET CONSTRUCTION WITH SUPERIOR INSULATION

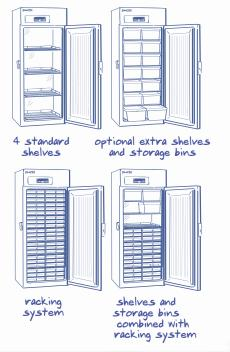
The integral foamed cabinet structure is extra strong and prevents cold air loss.

RAPID TEMPERATURE RECOVERY MAINTAINS UNIFORMITY

The rapid pull-down speeds of PHCbi Biomedical freezers ensures that the effects of door openings are minimized. Uniform temperatures are maintained throughout the chamber through direct cooling with a full cold wall design. The inner chamber temperature offers outstanding uniformity and stability without temperature spikes.



MDF-U731M Extensive storage possibilities




Inverter technology saves energy and enhances sample security

With the introduction of inverter technology, PHCbi is offering exceptional performance and energy efficiency in our latest Biomedical freezers. While conventional freezers use single speed compressors which cycle on and off, PHCbi's latest Biomedical freezers contain inverter compressors that can run at different speeds to maximise cooling performance under different conditions.

INVERTER TECHNOLOGY LEADS TO COST EFFICIENCY

The start up of a compressor is the most energy consuming part of the cycle. The ability of the inverter compressor to run at lower speeds has the advantage that the compressor will not turn off and on as often thus saving energy and reducing wear.





NATURAL REFRIGERANTS

Natural hydrocarbon (HC) refrigerants provide more efficient cooling due to their high latent heat of evaporation. As a result the refrigeration system offers greater energy efficiency. With an exceptionally low global warming potential, natural refrigerants are also better for the environment.

The freezers provide effective storage of life-saving vaccines and samples for diagnosis in the medical field.

INVERTER TECHNOLOGY LEADS TO SAMPLE SAFETY

The intelligent control of the inverter compressor optimizes running speed for the conditions. When the inverter compressor is running as normal it will stay on for longer than a conventional compressor but at a minimal speed. This reduces the power consumption and keeps freezer temperatures stable. When the door has been opened the compressor will run at maximum capacity to bring the temperature inside the freezer back down to set value quickly before resuming a normal cycle again.



TwinGuard ULT Freezers

TwinGuard Ultra Low Temperature Freezers with Dual Cooling Technology offer the highest level of security for high-value samples. Alongside exceptional ease-of-use and data monitoring, the Dual Cooling System provides the highest level of protection through the use of two independent refrigeration systems. If one system unexpectedly fails, the other can maintain the freezer's temperature uniformly in the -70°C range. Developed for use with conventional inventory racks and boxes, the TwinGuard Series is ideal for storage of sensitive, high-value samples.

SCIENTIFIC APPLICATIONS

- Temperature sensitive samples such as therapeutics and biospecimens.
- Samples needing to retain viability such as stem cells, engineered tissue, organs, vaccines, hybrodmas, cancer cells or fibroblasts.
- Longitudinal study samples.
- Important medical research samples.
- Valuable pharmaceutical products.
- Clinical trial samples.
- Pathogenic samples within high security laboratories.

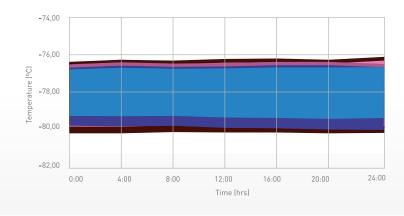
In the case of unexpected failure of one of the cooling circuits, the other circuit will maintain the freezer continuously in the -70°C range.

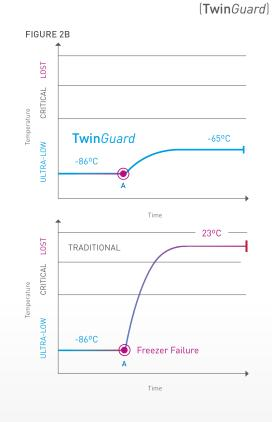


PRESERVE SAMPLE INTEGRITY FOR BETTER END PRODUCTS

Uneven interior temperatures can lead to a loss in sample integrity. Freezers with uniform, stable temperatures and quick recovery times provide the best protection for your samples, ensuring reliable preservation while guarding against degradation.

FIGURE 2A - MDF-DU702VX; 9 POINT TEMPERATURE MAPPING



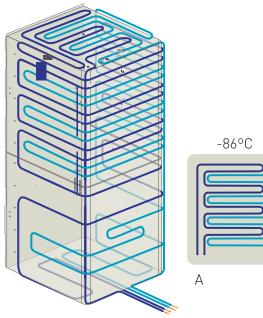


-86°C ULTRA-LOW FREEZERS

DUAL COOLING SYSTEM

Within **Twin***Guard*'s independent systems, efficient ultra-low cooling is achieved through two independent evaporator circuits surrounding the interior chamber.

Two independent evaporator circuits



FILTERLESS DESIGN

The filterless construction of the freezers reduces routine maintenance time by eliminating the need for regular cleaning of filters.

SUPERIOR FOOTPRINT

PHCbi ultra-low temperature freezers with spacesaving VIP insulation offer outstanding energy efficiency, whilst delivering exceptional cooling performance and durability for storing valuable research and clinical samples.

 The Dual Cooling System offers the highest level of security through the use of two independent refrigeration systems.
 If one system unexpectedly fails the other can maintain the freezer at the -70°C range.

В

Dual Cooling System Upright freezers



Meeting your freezer storage needs

ENHANCED USE & INTELLIGENT SECURITY

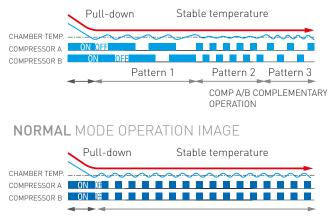
The freezers are managed and monitored by an integrated microprocessor controller with a comprehensive alarm system and diagnostic functions. Status and control of parameters are accessible via an LCD information centre.

The EZlatch, on the upright models, makes access to stored samples even easier. A colour LCD touch panel allows full user control, even with gloved hands, while the USB port makes transferring logged data to a PC convenient.

INDUSTRY FIRST INTELLIGENT ECO MODE OPERATION

The **Twin***Guard* series freezer can be set to Normal or ECO mode operation, depending on the requirements of the user. Although both refrigeration systems are completely independent, ECO mode establishes an overlapping cycle to significantly reduce energy consumption while maintaining optimum interior uniformity for protection of high value materials. Normal mode maintains the most repeatable, cycling wave form for the strictest of GMP applications. LCD touch panel (MDF-DU502VX-PE and MDF-DU702VX-PE)





COMP A/B SIMULTANEOUS ON-OFF OPERATION

VIP ECO ULT Freezers

At PHCbi, we have designed freezers that are both efficient and reliable without compromising performance. A unique heat exchanger technology decreases energy usage and makes our freezers 40% more efficient than leading competitors.

The VIP ECO Series also uses vacuum insulation panel (VIP) technology reducing wall thickness by around 50%, achieving 30% more storage capacity, and reducing the average cost per box stored. Leveraging the power of natural hydrocarbon refrigerants also allows the VIP ECO ULT freezers to use smaller compressors, due to their greater efficiency. The natural hydrocarbon refrigerants combined with VIP insulation technology also help the environment by reducing the carbon footprint with up to 40% fewer emissions.



Model: MDF-DU702VH-PE



VIP CHEST Freezer

PRODUCT FEATURES

- Alarm lamp and buzzer offer secure warning of power failure or abnormal temperature increase.
- High and low temperature warning provides an audible and visual alarm when the temperature deviates more than ±5°C to ±20°C (adjustable) from the set point.
- Alarm ring-back function ensures the buzzer will resume operation should alarm conditions continue after it is silenced.
- Microprocessor-controlled filter-clog check function protects the refrigeration circuit.
- The rugged, one-handed outer door latch allows a padlock to be used to securely protect valuable samples.
- Control panel with digital display for easy operation.
- PHCbi's patented VIP PLUS technology has resulted in a revolutionary vacuum insulation cabinet construction that reduces wall thickness by approximately one half and achieves up to 30% more storage capacity than conventionally insulated freezers of the same footprint.
- Single compressor system achieves an approximately 40% reduction in power consumption and enables low-noise operation.

Cryogenic Freezers

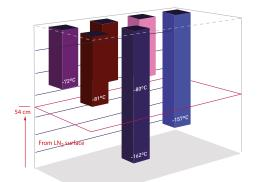
Cryogenic freezers are well-known for maintaining uniform temperatures at -150°C for the reliable, long-term preservation of cells and tissue. With thin vacuum insulation panel (VIP) walls, the MDF-C2156VAN cryogenic freezer can achieve more storage capacity than a conventionally insulated freezer without increasing footprint, while also maintaining superior temperature uniformity.



CRYOGENIC FREEZERS PROMOTE SAMPLE STABILITY

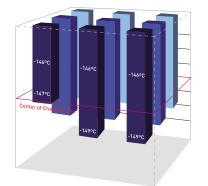
A uniformity of +/-5°C in PHCbi mechanically refrigerated cryogenic freezers is far superior to the topto-bottom temperature uniformity provided by liquid nitrogen vapour phase storage, without the concern of crosscontamination often associated with liquid nitrogen (liquid phase storage).





Cryogenic MDF-C2156VAN

mechanically refrigerated cryogenic freezer



Comparison of temperature distribution in a liquid nitrogen freezer (vapour phase) and the MDF-C2156VAN mechanically refrigerated cryogenic freezer. The graph shows temperatures at different locations within the chamber. This data demonstrates that 100% of the MDF-C2156VAN storage space maintains uniform storage temperatures safely below -130°C, while temperature in the LN₂ vapour system is dependent on storage location.

CBS Isothermals

The sample storage area is cooled by a liquid nitrogen jacket surrounding the stainless steel interior, and by nitrogen vapour entering the freezer from the jacket via directional vents. This patented technology provides exceptional temperature uniformity in the -190°C range, allowing the full freezer capacity to be used with confidence. The circulation of vapour within the freezer also results in less cold air loss during lid opening and improved visibility. This allows full-width lids to be

used providing quick, unrestricted access to sample racks.

With no liquid nitrogen in the storage area, samples can be stored safely in the -190°C range without the risk of cross-contamination through liquid nitrogen.

Model: V-3000AB/C

Vacuum
insulationLiquid
nitrogen
envelopeTemperature
controlled
storage areaLiquid
nitrogen
envelope

Model: V-5000EH AB/C

KEY ADVANTAGES

- 1) Dry storage freezer.
- Unique patented liquid nitrogen jacket allows for no liquid in sample storage space and improves user safety.
- 3) Reduced exposure to room temperatures.

Standard square rack configuration V-1500AB

- 4) Superior temperature uniformity.
- 5) No risk of cross-contamination through liquid nitrogen contact.
- 6) Carousel is rotated from outside of the freezer eliminating risk of injury or temperature fluctuations.
- 7) Manufactured to ISO 13485 standards.

MIR Cooled Incubators

These MIR incubators offer precise, repeatable control of programmable temperatures which are essential for the culturing of microbiological and environmental samples and they can also be used to provide temperature controlled storage environments.



INTUITIVE OPERATION WITH LCD DISPLAY

- Easy operability with LCD display and pop up menu.
- 24-hour Clock mode and Timer mode are selectable.
- Combination of multiple programs in Join function.
- Programmable operation start date and hour.
- Operation data can be auto-recorded and graphically displayed.
- Chamber light ON-OFF control.

METICULOUS DESIGN FOR COMFORTABLE OPERATION

The cooled incubators are crafted with a comfortable rounded corner design and offer a reversible door for a choice of left- or right-hand door opening. Low vibration setting is also available depending on the sample to be cultured (reversible door is unavailable for MIR-554).

HIGH-PRECISION TEMPERATURE ENVIRONMENT

Model: MIR-154-PE

Wide temperature control range from -10°C to +60°C

Model · MIR-554-PF

pricbi

With a wide temperature range from -10°C to +60°C, MIR Cooled Incubators allow a full range of precise experiments, culturing and storage environments.

Precise microprocessor temperature control

MIR Cooled Incubators incorporate a high precision microprocessor temperature control combined with a heater PID and compressor on/off system.

IncuSafe CO₂ Incubators

IncuSafe CO₂ Incubators, with PHCbi's innovative technologies, offer outstanding quality in performance to maximise cell culture productivity and provide optimum results with reproducibility to meet the demands of todays varied cell culture applications.



ACTIVE BACKGROUND DECONTAMINATION

Proactive contamination control is achieved through a combination of a copper-enriched stainless steel interior (inCu saFe[®]) and an optional ultraviolet light. The copper-enriched stainless steel interior surface combines the germicidal properties of copper and the anti-corrosive nature of stainless steel.

CONSISTENT AND UNIFORM ENVIRONMENT FOR CELL GROWTH

PHCbi combines Direct Heat and Air Jacket heating system that surrounds the inner walls with a natural convection airflow to achieve exceptional temperature uniformity within the chamber. Combined with a dual

MCO-80IC REACH IN CO₂ INCUBATOR

- Large capacity, 851 litre CO₂ incubator with adjustable shelving provides flexibility in use.
- Accommodates roller bottle apparatus, 5 bottles wide x 7 bottles high (requires optional Mounting Ramp Kit, MCO-80RBS).
- Full view, double paned glass door allows clear observation of cultured samples.
- Large LED digital display and keypad for greater visibility and ease of set-up.



infrared sensor for unprecedented control over CO₂ gas levels, the **Incu***Safe* incubator provides a stable environment for cell growth even with multiple door openings daily.




Model: MCO-80IC-PE

We have designed our incubators with ease of use and efficiency in mind. By delivering a user friendly cell culture incubator with rapid systems and processes PHCbi can help make your work as simple as possible.

MORE SPACE FOR MORE CULTURES

In a laboratory environment it is important to make the most of all the space available. With new integrated shelf supports the **IncuSafe** MCO-170AIC CO_2 incubators provide space for up to 25% more culture vessels.*



* Compared to previous PHCbi 170 litre CO_2 incubators.

Incu*Safe* incubator design delivers exceptional ease of use, effortless maintainance, and outstanding performance with multi-level contamination control.



USB PORT

Optimise cell culture protocols and adhere to standard operating procedures by conveniently transferring data to a USB memory stick to pass on to a PC. Logged parameters include chamber temperature, CO₂ level, door open status and alarms.

INTEGRATED SHELF SUPPORTS

The MCO-170AIC, MCO-170M and MCO-230AIC incubators have less removable parts than the traditional incubators. The new interior design with integrated shelf supports makes it easier to clean which saves valuable time and reduces risk of contamination.



MEDICAL DEVICE DIRECTIVE



MCO-170AIC | MCO-230AIC | MCO-170M Series are certified as a Class IIa Medical Device (93/42/EEC and 2007/47/EC) for medical purposes of culturing cells, tissues,

organs and embryos.

MCO-170M MULTIGAS INCUBATOR WITH PRECISION 02 CONTROL



The latest **Incu***Safe* MCO-170M multi gas incubator offers the most precise regulation of oxygen and other gasses, while maintaining superior temperature

uniformity, contamination control, and usability.

The Dual Infra Red sensor achieves ultra-fast CO_2 recovery without overshoot, even following multiple door openings whilst the unique solid Zirconia O_2 sensor delivers precise control of physiological oxygen levels to simulate in vivo conditions.





ULTRAVIOLET LIGHT AND COPPER-ENRICHED STAINLESS STEEL INTERIOR REDUCE THE CHANCE OF CONTAMINATION

To further prevent contamination in the incubator, PHCbi implemented a unique SafeCell ultraviolet (UV) system. SafeCell UV technology uses a programmable ultraviolet lamp that sterilises air and the humidity water pan without affecting cell cultures. It inhibits the growth of all contaminants including mycoplasma without costly HEPA filter air scrubbers which are ineffective on particles less than 0.3 microns.

RAPID HYDROGEN PEROXIDE DECONTAMINATION REDUCES EXPERIMENTAL DOWNTIME

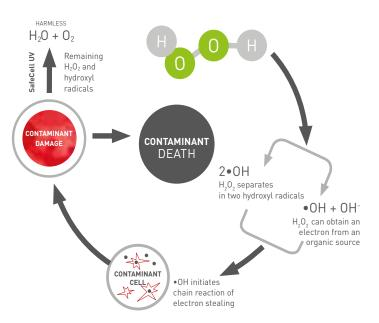
With PHCbi's hydrogen peroxide technology, achieve complete decontamination 8X faster than conventional high heat methods. The cycle completes in just 3 hours including the post ultraviolet conversion of H_2O_2 into water and oxygen for easy clean-up. This allows researchers to get back to their cell culture work the same day and allows companies to achieve faster drug discoveries.

ADVANCED TOUCH SCREEN

phobi

A color LCD Touch screen delivers full control over the incubator. Control can be performed with gloved hands.

Model: MCO-230AIC-PE



Validation & qualification SOLUTIONS

Keeping up with evolving regulations that are constantly becoming stricter can be a daunting task. When it comes to your laboratory equipment it is important to know that it will pass compliance checks and that the manufacturer has years of experience in validation training and services. PHCbi is a vertical component manufacturer that can provide turn-key solutions for validation and qualification in accordance with all current regulations and specific customer requirements and applications.

Validation Solutions

Turn key solutions available for:

- Ultra-low freezers
- Cryogenic freezers
- Medical freezers
- Pharmaceutical refrigerators
- Incubators
- Ovens
- Autoclaves
- Environmental test chambers



PHCbi VALIDATION SOLUTIONS

	In-house	Third party	Manufacturer
Equipment experience	Broad based	Broad based	Most PHCbi specific experience
Up to date technical info	General knowledge	General knowledge	Direct updates
Unexpected service issues	Time delay	Time delay	Immediate solutions
Time consuming	More prep. time	More prep. time	Most experience
Knowledge of industry standards	High level	Broad based	Best applicable knowledge

INSTALLATION AND OPERATIONAL QUALIFICATION (IOQ)

PHCbi offers onsite validation of PHCbi manufactured equipment via Installation and Operational Protocol (IOQ).

1) INSTALLATION QUALIFICATION (IQ)

Verifies and documents the equipment installation to be compliant with the manufacturer's requirements and specifications.

2) OPERATIONAL QUALIFICATION (OQ)

Verifies and documents the full functional operation of the installed equipment (as specified by PHCbi or other OEM supplied equipment). Temperature performance will be mapped over a continuous 24-hr period. Data produced will be compared with manufacturer's published equipment specification. Product specific parameters such as the CO_2/O_2 , %RH, etc can be included within the relevant equipment IOQ protocol.

3) PROCESS QUALIFICATION (PQ)

Usually conducted and performed by the end-user as the equipment will be in an environment where specific user conditions apply, i.e., the customer's actual production or product processing area. The PQ will make reference to customer specific Standard Operation Procedures documents (SOPs).

4) TEMPERATURE MAPPING

Offered for customers wishing to verify actual equipment performance as installed. This is also available for non-PHCbi equipment.

5) FACTORY ACCEPTANCE TESTING (FAT)

In-depth factory acceptance testing covers alarms, temperature and CO_2 stability, and temperature recovery. This service can be customised to SOPs.

PHCbi validation services by model							
	Temp.	C0 ₂	02	%RH	Lighting (Lux/Par)	Pressure	
Validation by Model	✓						
MDF-150°C Freezers	1						
MDF-86°C Freezers	1						
MDF-30°C Freezers	1						
MBR Blood Bank Refrigerators	✓						
MPR Pharmaceutical Refrigerators	✓						
MIR Incubator Series	1						
MC0 $CO_2 \& O_2/CO_2$ Incubators	1	1	1	1			
MLS Top Loading Autoclaves	1					1	
MLR Environmental Test Chamber	✓			1	1		
CBS Standard LN_2 Freezers	1						

THERMAL VALIDATION

PHCbi also provides a thermal validation solution specifically designed to conform with new FDA data protection guidelines (21 CFR Part 11) and meet international and European cGMP requirements for inspection of pharmaceutical, biotechnology, and medical device (EN285, EN554), manufacturing.

SERVICES

- Measurement of temperature profiles, CO₂, O₂, %RH, lighting, and pressure
- Reduced Setup Time
- Automatic Sensor Calibration
- Data Analysis
- System Design

INSTALLATION, CALIBRATION & MAINTENANCE

In order to trace and keep an accurate record of performance of your lab equipment, a regular schedule of calibration and preventive maintenance is required. PHCbi offers the following services:

- Commissioning/Setup/Installation
- Calibration
- Onsite Protocol Execution
- Warranty response
- Factory Acceptance Testing
- Custom Validation Protocols

			MBR Blood Bank Refrigerators	
Model Number		MBR-305GR-PE	MBR-705GR-PE	MBR-1405GR-PE
Dimensions				
External dimensions (WxDxH) ¹⁾	mm	600 x 680 x 1835	770 x 830 x 1955	1440 x 830 x 1950
Internal dimensions (WxDxH)	mm	520 x 490 x 1150	650 x 697 x 1500	1320 x 697 x 1500
Volume	litres	302	622	1301
Net weight (approx)	kg	147	213	315
Capacity	450ml bags	120	360	720
Performance				
Temperature setting range	°C	4 +/- 1.5	4 +/- 1.5	4 +/- 1.5
Control	0	<i>4</i> 17 1.0	4.17 1.0	
Controller		Microprocessor	Microprocessor	Microprocessor
Display		LED	LED	LED
		MTR-G04 (included)	MTR-G04 (included)	MTR-G04 (included)
Temperature recorder				
Temperature sensor		2 bottles with thermistor sensor	2 bottles with thermistor sensor	2 bottles with thermistor sensor
Refrigeration				
Cooling method		Forced air	Forced air	Forced air
Defrost method		Fully automatic	Fully automatic	Fully automatic
Refrigerant		PUF	PUF	PUF
Insulation		HFC	HFC	HFC
Construction				
Exterior material		Painted steel	Painted steel	Painted steel
Interior material		Painted steel	Painted steel	Painted steel
Outer doors	qty	1, Double layer glass window	1, Double layer glass window	2, Double layer glass windows
Outer door lock		Y	Y	Y
Inner door	qty	2, Acrylic	3, Acrylic	6, Acrylic
Shelves	qty	-	-	-
Drawers	qty	5, Stainless steel	6, Stainless steel	12, Stainless steel
Max. load - per shelf/drawer	kg	20	40	40
Max. load - total	kg	100	240	480
Access port	qty	1	3	2
- position	9.5	Left	Left / right / top	Left / right
- diameter	Ømm	30	30	30
Casters	qty	4	4	4
Interior light	qty	Fluorescent	Fluorescent	Fluorescent
Alarms		i tubrescent	T tuoi escent	rtuorescent
Power failure		V-B-R	V-B-R	V-B-R
		V-B-R	V-B-R	V-B-R
High temperature				
Low temperature		V-B-R	V-B-R	V-B-R
Door open		V-B	V-B	V-B
Electrical and Noise Level				
Power Supply		230V 50Hz single phase	230V 50Hz single phase	230V 50Hz single phase
Noise Level ²	dB(A)	41	45	48
Options				
Temperature recorders				
Temperature chart recorder		Included	Included	Included
- chart paper		RP-G04-PW	RP-G04-PW	RP-G04-PW
- recorder housing		PG-R-PW	PG-R-PW	PG-R-PW
Circular type				
- chart paper				
- Ink pen				
- recorder housing				
External mounting power				
Externat mounting power				

Appearance and specifications are subject to change without notice.

Notes: ¹¹ Exterior dimensions of main cabinet only, excluding handle and other external projections - See dimensions drawings on website for full details ²¹ Nominal value - Background noise 20dB ³¹ Remote alarm comes with optional power failure alarm MPR-48B1-PW

^{4]} Double pane glass window with heat reflecting film

Models: MBR-305GR-PE | MBR-705GR-PE | MBR-1405GR-PE | MPR-721(R)-PE | MPR-1411(R)-PE MPR-514(R)-PE | MPR-1014(R)-PE

	MPR Pharmaceut	ical Refrigerators		MPR Sliding Door Pharmaceutical Refrigerators			
MPR-721-PE	MPR-721R-PE	MPR-1411-PE	MPR-1411R-PE	MPR-514-PE	MPR-514R-PE	MPR-1014-PE	MPR-1014R-PE
	80 x 1955	1440 x 830 x 1950			00 x 1790		00 x 1790
	10 x 1500	1320 x 710 x 1500			65 x 1300		65 x 1300
684	671	1364	1359	489	486	1033	1029
174	193	248	287	141	147	246	258
2 ~	- 23	2 -	~ 23	2	~ 14	2 ~	- 14
	rocessor		rocessor		rocessor		rocessor
L	ED	L	ED	L	ED	L	ED
Therr	mistor	Ther	mistor	Ther	mistor	Ther	mistor
Forced cool :	air circulation	Forced cool	air circulation	Eorced cool	air circulation	Forced cool	air circulation
	efrost), fully automatic		efrost), fully automatic		fully automatic		ully automatic
	FC		IFC		IFC		FC
	UF		UF		PUF		UF
Pl		P		F	UF	P	
D. i. i.	d steel	Deial	ediste el	Detet	ed at a d	Deinte	d stad
			ed steel	Painted steel		Painted steel	
	ed steel		ed steel	Stainless steel		Stainless steel 2 sliding doors ^{4]}	
	e glass, self closing		ne glass, self closing	2 slidin	g doors ^{4]}		
``````````````````````````````````````	Y		Y		Y		Y
	1						
4 wire shelves,		8 wire shelves,		5 wire shelves,		10 wire shelves,	
olyethylene-coated		polyethylene-coated		polyester-coated		polyester-coated	
	5 coated steel		10 coated steel		5 wire shelves +		5 wire shelves +
	drawers		drawers		5 sliding racks		10 sliding racks
50	40	40	40	50	50 + 20	50	50 + 20
200	200	320	400	250	350	500	450
	3		3		1		1
Left/ri	ght/top	Left/right/top		Left		L	eft
3	30	30		:	30	3	30
4	4	4			4		4
Fluore	Fluorescent		Fluorescent		rescent	Fluor	escent
V-B-R ((	Optional)	V-B-R	(Optional)	V-B-R	Optional)	V-B-R (	Optional)
	B-R		B-R	V-B-R		V-B-R	
	B-R		B-R	V-B-R		V-B-R	
	-B		/-B		/-B	V-B	
230V 50H+ c	single phase	230\/ 50니ㅋ	single phase	230// 50니~	single phase	230V 50Hz	single phase
	1		42		42		42
	÷ I		+2		+2		+2
MTR-04	21LH-PE	MTP_04	21LH-PE	MTP-04	21LH-PE	MTP-04	21LH-PE
	16-PW		)6-PW		)6-PW		16-PW
	530-PW		S30-PW		S30-PW		630-PW
	04C-PE		530-PW 604C-PE		530-PW 604C-PE		64C-PE
	04C-PE 04-PW						
			04-PW		04-PW		04-PW
	R-PW		R-PW		R-PW		R-PW
	S7-PW		-S7-PW		-S7-PW		S7-PW
MPK-48B-	8B-PW (V-B) ³ MPR-48B-PW (V-B) ³		-HAA (A-R).,	MPK-48B	-PW (V-B) ^{3]}	MPK-48B	-PW (V-B) ^{3]}

		Biomedical ECO -40°C Plasma Freezer	Biomedical -40°C Freezers
Model Number		MDF-U5412H-PE	MDF-U443-PE
Dimensions			
External dimensions (WxDxH) ¹⁾	mm	804 x 772 x 1802	800 x 832 x 1810
Internal dimensions (WxDxH)	mm	658 x 607 x 1272	640 x 615 x 1090
Volume	litres	482, 280 FFP packs (300ml)	426 , 300 FFP packs (300ml)
Capacity	2" boxes	224	256
Net weight (approx)	kg	134	213
Performance			
Cooling performance ²⁾	°C	-40 ²⁾	-40 ^{3]}
Temperature setting range	°C	-18 ~ -45	-15 ~ -44
Temperature control range ^{2]}	°C	-20 ~ -40 2)	-15 ~ -4 ^{3]}
Control			1
Controller		Microprocessor non-volatile memory	Microprocessor non-volatile memory
Display		LED	LED
Temperature sensor		Thermistor	Thermistor
Refrigeration			
Cooling method		Direct	Cascade + forced air circulation
Compressor	W	400	H:400/L:750
Refrigerant		HFC	HFC
Insulation material	W	PUF	PUF
Insulation thickness	mm	70	80
Construction	111111	70	
Exterior material			
		Painted steel	Painted steel
Interior material		Stainless steel	Stainless steel
Outer door		2	1
Outer door lock	qty	Y	Y
Shelves	qty	4 (fixed)	5
Containers / baskets	kg	4/6/0	-
Max. load per shelf / container / basket	kg	30	50
Max. load - total		100	200
Access port	qty	1	1
- position		Back	Left
- diameter	Ømm	30	40
Interior fluorecent lamp		-	Y
Casters	qty	4 (2 levelling feet)	4 (2 levelling feet)
Alarms			1
Power failure		V-B-R	V-B-R
High temperature		V-B-R	V-B-R
Low temperature		V-B-R	V-B-R
Filter			V-B
Door open			V-B
Electrical and Noise Level			
Power Supply		230V 50Hz single phase	230V 50Hz single phase
Noise Level ⁵⁾	dB(A)	42	51
Options			
Storage systems			
Temperature recorders			
Circular type		MTR-G85C-PE	-
Chart paper		RP-G85-PW	-
Ink pen		PG-R-PW	-
Recorder housing		MPR-S7-PW	-
Continuous strip type		MTR-4015LH-PE	MTR-4015LH-PE (-40 ~ +14°C range) or MTR-85H (-100 ~ +50°C range)
Chart paper		RP-40-PW	RP-40-PW ⁸⁾ or RP-685-PW ⁹⁾
Chart paper			DF-38FP-PW ⁹
Ink pen		-	
Recorder housing		MPR-S30-PW	MPR-S30-PW 81
External mounting power failure alarm		-	-

Appearance and specifications are subject to change without notice.

Biomedical -30°C Freezers	reezers Biomedical ECO -30°C Freezers		MPR Pharmaceutical Refrigerators with Free		
MDF-731M-PE	MDF-MU300H-PE	MDF-MU500H-PE	MPR-715F-PE		
770 x 830 x 1955	610 x 598 x 1620	800 x 772 x 1802	900 x 715 x 1910		
650 x 700 x 1520	490 x 486 x 1290	658 x 607 x 1272	810 x 615 x 1894 (Ref), 770 x 552 x 422 (Frz)		
690	274	482	415/176 (Ref/Frz)		
384	150	224	413/170 (Rei/112)		
152	76	124	168		
-30 ²⁾		2 []]	+5 / -30		
-18 ~ -35		35	+2 to +14/ -35 to -15		
-20~ -30 2)	-20 ~	-30 2)	+2 to +14/ -30 to -20		
Microprocessor, non-volatile memory	Microprocessor, n	on-volatile memory	Microprocessor, non-volatile memory		
LED	LI	ED	LED		
Thermistor	Therr	nistor	Thermistor		
Direct 400	Direct		Fan forced air circulation (Ref) / Direct cooling (F		
HFC	250 (invest	er control)	HFC		
PUF	· · · · · · · · · · · · · · · · · · ·	C	PUF		
60	60	70	40 / 60		
Painted steel	Painted steel	Painted steel	Painted Steel		
Painted steel	ABS resin	Styrol resin	Painted Steel (Ref/Frz)		
1	1	2	4, glass window (2)		
Y	Y	Y	Y, 2		
4 (fixed)	4 (fixed)	4 (fixed)	3 (Ref) / 2 (Frz)		
Optional	4/0/1	4/6/0	-		
50	30	U:30/L:20	25 / 15 (Ref/Frz)		
200	80	100	105		
1	1	1	2		
Left	Left	Back	Back		
30	3	0	30		
		-	LED		
4 (2 levelling feet)	4 (2 leve	ling feet)	4		
V-B-R	V-B	-R ^{4]}	V-B-R		
V-B-R	V-B	-R ^{4]}	V-B-R		
V-B-R	V-B	-R ^{4]}	V-B-R		
V-B		-	-		
		-	V-B		
230V 50Hz single phase		ingle phase	230V 50Hz single phase		
230V 50Hz single phase 42	230V 50Hz s				
42	230V 50Hz s 4	ingle phase O	230V 50Hz single phase 43		
	230V 50Hz s 4	ingle phase	230V 50Hz single phase		
42 MDF-T07SC-SW, Set of 2 containers MDF-T07ST-SW, Set of 3 shelves	230V 50Hz s 4	ingle phase 0 -	230V 50Hz single phase 43 -		
42 MDF-T07SC-SW, Set of 2 containers MDF-T07ST-SW, Set of 3 shelves MTR-G85C-SE	230V 50Hz s 4	ingle phase 0 - 85C-PE	230V 50Hz single phase 43 - - MTR-G3504C-PE		
42 MDF-T07SC-SW, Set of 2 containers MDF-T07ST-SW, Set of 3 shelves MTR-G85C-SE RP-G85-SW	230V 50Hz s 4 4 6 7 7 7 7 7 7 7 7 7 7 7 7 7 7 7 7 7	ingle phase 0 - 85C-PE 35-PW	230V 50Hz single phase 43 - - MTR-G3504C-PE RP-G3504-PW		
42 MDF-T07SC-SW, Set of 2 containers MDF-T07ST-SW, Set of 3 shelves MTR-685C-SE RP-685-SW PG-R-SW	230V 50Hz s 4 7 7 7 7 7 7 7 7 7 7 7 7 7 7 7 7 7 7	single phase 0 - 85C-PE 85-PW R-PW	230V 50Hz single phase 43 - - MTR-G3504C-PE		
42 MDF-T07SC-SW, Set of 2 containers MDF-T07ST-SW, Set of 3 shelves MTR-685C-SE RP-685-SW PG-R-SW MPR-S7-SW	230V 50Hz s 2 2 2 2 2 2 2 2 2 2 2 2 2 2 2 2 3 2 3	ingle phase 0 	230V 50Hz single phase 43 - - MTR-G3504C-PE RP-G3504C-PW PG-RB-PW -		
42 MDF-T07SC-SW, Set of 2 containers MDF-T07ST-SW, Set of 3 shelves MTR-685C-SE RP-685-SW PG-R-SW	230V 50Hz s 2 2 2 2 2 2 2 2 2 2 2 2 2 2 2 2 3 2 3	single phase 0 - 85C-PE 85-PW R-PW	230V 50Hz single phase 43 - - MTR-G3504C-PE RP-G3504C-PE RP-G3504-PW PG-RB-PW -		
42 MDF-T07SC-SW, Set of 2 containers MDF-T07ST-SW, Set of 3 shelves MTR-685C-SE RP-685-SW PG-R-SW MPR-S7-SW	230V 50Hz s 4 4 7 7 7 7 7 7 7 7 7 7 7 7 7 7 7 7 7	ingle phase 0 	230V 50Hz single phase 43 - - - - - - - - - - - - - - - - - -		
42 MDF-T07SC-SW, Set of 2 containers MDF-T07ST-SW, Set of 3 shelves MTR-G85C-SE RP-G85-SW PG-R-SW MPR-S7-SW MTR-4015LH-PE	230V 50Hz s 230V 50Hz s 4 2 2 2 2 2 2 2 2 2 2 2 2 2 2 2 2 2 2	ingle phase 0 	230V 50Hz single phase           43           -           MTR-G3504C-PE           RP-G3504-PW           PG-RB-PW           -           MTR-0621LH-PE (Ref) / MTR-4015LH-PE (Frz		

Notes:

 1) Exterior dimensions of main cabinet only, excluding handle and other external projections -See dimensions drawings on website for full details

 2) Air temperature measured at freezer centre, ambient temperature +35°C, no load

 3) Air temperature measured at freezer centre, ambient temperature +35°C, no load

 4) Remote alarm comes with optional power failure alarm MPR-48B1-PW

⁵⁾ Nominal value - Background noise 20dB 6) Requires MPR-48B1-PW 7) Defrost method: Cyclical defrost [Ref] / Manual [Frz] 8) For use with MTR-05LH-PE 9) For use with MTR-05LH-PE

		TwinGuard	Upright Freezers	TwinGuard Chest Freezers		
Model Number		MDF-DU502VX-PE	MDF-DU702VX-PE	MDF-DC500VX-PE	MDF-DC700VX-PE	
Dimensions						
External dimensions (WxDxH) ¹⁾	mm	790 x 882 x 1993	1030 x 882 x 1993	2010 x 845 x 1070	2300 x 845 x 1070	
Internal dimensions (WxDxH)	mm	630 x 600 x 1400	870 x 600 x 1400	1190 x 640 x 756	1480 x 640 x 756	
Volume	litres	528	729	575	715	
Capacity	2" boxes	384	576	416	520	
Net weight (approx)	kg	276	320	328	358	
Performance						
Cooling performance ^{2]}	°C		86	-8		
Temperature setting range	°C		~ -90	-50 -		
Temperature control range ²⁾	°C	-50 -	~ -86	-50 ~	86	
Control						
Controller			on-volatile memory	Microprocessor no		
Display		L	CD	LCD Touc	ch Screen	
Temperature sensor		Pt-1	1000	Pt-1	000	
Refrigeration						
Refrigeration system		Independent	Dual-Cooling	Independent	Dual-Cooling	
High-stage compressor	W		1100	2 x 1		
High-stage refrigerant		HFC	mixed	HFC r	mixed	
Low-stage compressor	W					
Low-stage refrigerant						
Insulation material		PUF/V	IP PLUS	PUF / VI	P PLUS	
Insulation thickness	mm	8	80	70 /	135	
Construction						
Exterior material		Painte	d steel	Painte	d steel	
Interior material		Painte	d steel	Stainless Steel		
Outer door lock		,	Y	Y		
Inner door/lid	qty	2 (insu	ulated)	3 (Styrofoam)		
Shelves	qty	;	3	-		
Max. load - per shelf	kg	5	i0	-		
Max. load - total ^{3]}	kg	415	515	-		
Vacuum release port		,	Y	-		
Access port	qty	;	3	1		
- position		Back x 1,	bottom x 2	Ba	ck	
- diameter	Ømm	1	7	1	7	
Casters	qty	4 (2 level	lling feet)	6 (3 levelling feet)		
Alarms						
Power failure		V-E	3-R	V-E	3-R	
High temperature		V-E	3-R	V-E	3-R	
Low temperature		V-E	3-R	V-B-R		
Filter		Filterles	s design	Filterless design		
Door open		V	-B	V-	·B	
Electrical and Noise Level						
Power Supply		230V 50Hz s	single phase	230V 50Hz s	ingle phase	
Noise Level 4	dB(A)		52	5	• .	
Options						
Liquid CO ₂ back-up		MDF-U	IB7-PW	MDF-U	B5-PW	
Liquid N ₂ back-up			-			
Temperature recorders						
- Circular type		MTR-G	85C-PE	MTR-G	85C-PF	
- Chart paper			5-PW ⁸⁾	RP-G8		
- Ink pen			R-PW		R-PW	
- Continuous strip type			5H-PW	MTR-8		
- Chart paper			5-PW ⁸⁾	RP-8		
- Ink pen			FP-PW	DF-38		
- Recorder housing			8085-PW	MDF-S3		
Drawers	qty		-			
Small inner door kit	set of 2		-			
Small inner door kit	set of 2 set of 5	MDF-5ID5-PW	- MDF-7ID5-PW ^{7]}			
Small inner door kit		MDF-5ID5-PW MDF-5ID4-PW	MDF-7ID3-PW MDF-7ID4-PW			
	set of 4	MDE-2104-PW	MDF-/ID4-PW	-	-	

Appearance and specifications are subject to change without notice.

Exterior dimensions of main cabinet only, excluding handle and other external projections - See dimensions drawings on website for full details
 Air temperature measured at freezer centre, ambient temperature +30°C, no load

3) Max. load is the total of the load distributed over all shelves (3) and chamber bottom surface. The weight is the maximum load for chamber inside and excludes load on casters equipped with product.
Nominal value. Background noise 20dB

Notes:

#### Models: MDF-DU502VX-PE | MDF-DU702VX-PE | MDF-DC500VX-PE | MDF-DC700VX-PE MDF-DU502VH-PE | MDF-DU700VH-PE | MDF-C8V1-PE | MDF-C2156VAN-PE

VIP ECO Upr	right Freezers	VIP Chest Freezers	<b>Cryo</b> genic Freezer
MDF-DU502VH-PE	MDF-DU702VH-PE	MDF-C8V1-PE	MDF-C2156VAN-PE
790 x 870 x 1990	1030 x 882 x 1993	550 x 685 x 945	1730 x 765 x 1010
630 x 600 x 1400	870 x 600 x 1400	405 x 490 x 425	760 x 495 x 615
528	729	84	231
384	576	42	150
246	278	67	318
	86	-80	-150
-50	~ -90	-55~-90	-125 ~ -152
-50	~ -86	-60 ~ -80	-125 ~ -150
Microprocessor n	on-volatile memory	Microprocessor non-volatile memory	Microprocessor non-volatile memory
	ch Screen	LED	LCD
	1000	Pt-1000	Pt-1000
	scade	Auto-cascade	Cascade with auto-cascade low-stage
	'50	-	1100
	HC	-	HFC
	50	400	1100
ŀ	HC	HFC mixed	HFC mixed
PUF/V	/IP PLUS	PUF / VIP PLUS	PUF / VIP PLUS
{	80	70	135
Painte	ed steel	Painted steel	Painted steel
	ed steel	Painted steel	Aluminium
	Y	Y	Ŷ
	ulated)	1	2
	3		
	50	-	
415	515	100	207
	tic, 1 manual)		
	3	2	1
Back x 1 /	bottom x 2	Back/bottom	Right
	17	17	40
4 (2 leve	lling feet)	4 (2 levelling feet)	6 (3 levelling feet)
V-	B-R	V-B-R	V-B-R
V-	B-R	V-B-R	V-B-R
V-	B-R	V-B-R	V-B-R
	′-B	Filterless design	V-B
	′-B	-	V-B
220\/ E011-	single phase	230V 50Hz single phase	230V 50Hz single phase
	52	47	51
	JZ		
MDF-U	JB7-PW	CVK-UB4-PW	-
	-	CVK-UBN2-PW	Supplied as standard
МТР С	685C-PE	MTR-G85C-PE	
	850-PE 85-PW ⁸⁾	RP-G85-PW	
		PG-R-PW	
			MTR-155H-PW
	35H-PW	MTR-85H-PW	
	5-PW ^{8]}	RP-85-PW	RP-155-PW
	BFP-PW	DF-38FP-PW	DF-38FP-PW
MDF-S	3085-PW	MDF-S3085-PW	MDF-S30150-PW
	-	-	-
MDF-5ID5-PW ^{6]}	- MDF-7ID5-PW ^{7]}	-	-

Installation of small inner door kit may affect usable storage capacity.
 Usable storage capacity will be 320 x 2° boxes with installation of MDF-5ID5-PW and additional shelf
 Usable storage capacity will be 480 x 2° boxes with installation of MDF-7ID5-PW and additional shelf.
 Requires sensor cover MTR-DU700SF-PW.

		)°C Dry Storage Freezer	s			
Model Number		V-1500AB	V-3000AB	V-3000ABEH	V-5000AB	V-5000ABEH
Liquid nitrogen capacity	litres	30	70	89	93	140
Dimensions						
External dimensions (WxDxH)	mm	660 x 939 x 1143	939 x 1219 x 1206	939 x 1219 x 1473	1219 x 1371x 1320	1219 x 1371 x 1473
Usable interior height	mm	736	736	940	736	864
Usable interior diameter	mm	534	787	787	1016	1016
Weight empty	kg	148	272	295	425	453
Weight full	kg	174	327	367	500	566
Maximum capacity						
Max. vial capacity (2ml)**		9100	22100	25500	40300	46500
Max. blood bag capacity (50ml)**		434	1120	1280	1936	2208

** Capacity is subject to rack type

		Isothermal Carousel						
Model Number		V-3000AB/C	V-3000ABEH/C	V-5000AB/C	V-5000ABEH/C			
Liquid nitrogen capacity	litres	70	89	93	140			
Dimensions								
External dimensions (WxDxH)	mm	939 x 1219 x 1130	939 x 1219 x 1384	1194 x 1372 x 1257	1194 x 1372 x 1384			
Usable interior height	mm	686	889	737	813			
Usable interior diameter	mm	736	736	978	978			
Weight empty	kg	272	288	425	452			
Weight full	kg	327	361	499	566			
Maximum capacity								
Max. vial capacity (2ml)**		16800	21000	36400	42000			
Max. blood bag capacity (50ml)**		852	1136	1722	1968			

Appearance and specifications are subject to change without notice.

** Capacity is subject to rack type

### Medical Device Directive

PHCbi has become one of the first companies in our industry to introduce Medical Device certification to underline our strong commitment to product design, quality and safety.

In 2010, PHCbi was awarded certification by TÜV-Süd to manufacture blood bank refrigerators, freezers and incubators as Class IIa Medical Devices according to the directives 93/42/EEC and 2007/47/EC. At the same time our quality systems were updated to the latest ISO9001 and ISO13485 standards.

The use of refrigeration products and cell culture incubators for the preservation and cultivation of cells and tissues for human use in transfusion, regenerative medicine and cell therapy is set to expand.

In anticipation of these developing technologies and

possible changes in the regulatory landscape, PHCbi began to introduce Medical Device certified products in 2011. The first models to be certified include the:

- MDF-DU300H, MDF-U55V, MDF-DU502VH, MDF-DU702VH, MDF-DU702VX, MDF-DC502VX, MDF-DU900V-PE
- MDF-U5412H, MDF-U443
- MBR-305GR, MBR-705GR, MBR-1405GR
- MCO-170AIC, MCO-230AIC, MCO-170M





PHC Corporation, Gunma Factory is certified for: Quality management system: IS09001 Medical devices quality management system: IS013485

		MIR Cooled incubators					
Model Number		MIR-154-PE	MIR-254-PE	MIR-554-PE			
External Dimensions (W x D x H ¹⁾	mm	700 x 580 x 1018	700 x 580 x 1618	800 x 832 x 1810			
Internal Dimensions (W x D x H)	mm	620 x 368 x 555	620 x 368 x 1088	640 x 550 x 1160			
Volume	liters	123	238	406			
Net Weight	kg	78	108	195			
Performance							
Temp control range and fluctuation	°C		0.2 with Heater PID control (SV 50 above AT for MIR-154/254; 10°C a	D), ±1.5 with Compressor control (SV 5) above AT for MIR-554			
Temperature uniformity	°C	±0.5 SV (35)					
Performance ambient temperature	°C		20, no load				
Control							
Temperature Sensor			Thermistor				
Refrigeration							
Insulation material			PUF				
Insulation thickness	mm	40	40	80			
Compressor		150	250	250			
Refrigerant		R-134a	R-404A	R-404A			
Cooling method			Forced air circulation				
Construction							
Exterior material			Painted steel				
Interior material			SS SUS-304				
Outer door	qty		1				
Outer door lock			MIR-LP option	Y			
Reversible door		Y	Y	N			
Inner door	qty	Ν	Ν	2 small inner doors (MIR-55ID option) MIR-LP optio			
Shelves	qty	3	5	5			
Max. load per shelf	kg	20	20	50			
Max. total load	kg	61	100	250			
Access port	qty	1	1	2			
- position		left side	left side	left and right side			
- diameter	Ømm		40				
Interior fluorescent lamp			1, 15, with MIR-L15-PE ^{2]} optio	n			
Alarms		(R = Rem	ote Alarm, V = Visual Alarm, B = E				
Power failure		-	-	R			
High temperature			V-B-R				
Low temperature			V-B-R				
Door open			V-B				
Electrical and noise level							
Power supply	V		230				
Frequency	Hz		50				
Noise level ^{3]}	dB(A)	41	44	45			
Options							
Stacking kit		MIR-S154SB-PW	-	_			
Door padlock bracket		MIR-LP-PW	MIR-LP-PW	-			
Additional illumination kit		MIR-L15-PE	MIR-L15-PE	MIR-L15-PE			
Inner doors		-	-	MIR-55ID-PW			
Door window blanking plate		MIR-154BP-PW	MIR-254BP-PW	-			

Appearance and specifications are subject to change without notice.

<sup>Notes:
1) Exterior dimensions of main cabinet only, excluding handle and other external projections - See dimensions drawings on website for full details
2) MIR-L15-PE operates between +2°C and +50°C
3) Nominal value. Background noise 20dB</sup> 

Model Number		MC0-170AIC-PE	MC0-170AICUV-PE	MC0-170AICUVH-PE
External Dimensions (W x D x H ¹⁾	mm		620 x 730 x 900	
Internal Dimensions (W x D x H)	mm		490 x 523 x 665	
Volume	liters		165	
Net Weight	kg		80	
Performance				
Temperature Control Range & Fluctuation	°C		AT +5 ~ +50, ±0.1	
Temperature Uniformity ^{2]}	°C		±0.25	
CO ₂ Control Range & Fluctuation ³⁾	%		0 ~ 20, ±0.15	
Humidity Level & Fluctuation	%RH		95, ±5	
Control				
Temperature Sensor			Thermistor	
CO ₂ Sensor			Dual IR	
Display			LCD Touch Screen	
Construction				
Exterior Material			Painted Steel (rear cover not painte	
Interior Material			Stainless Steel Copper-Enriched All	оу
Insulation Material			Extruded polystyrene	
Heating Method			Direct Heat & Air Jacket System	
Outer Door	qty		1	
Outer Door Lock		Optional	Optional	Standard
Field Reversible Door	· · · ·		Standard	
Inner Doors	qty		1 gastight - made of tempered glas	
Shelves Shelf Dimensions (W x D x H)	qty	4	x Stainless Steel Copper-enriched A	Alloy
Max. Load per Shelf	mm		470 x 450 x 12 7	
Max. Shelf Capacity	kg			
Access Port	qty qty		10	
Access Port Position	quy		Rear Upper Left	
Access Port Diameter	Ømm		30	
Alarms		(R = Rem	ote Alarm, V = Visual Alarm, B = Bu	zzer Alarm)
Power Failure		(K = Kein		
FUWELLAILULE			R	
			R V-B-R	
Out of Temperature Setting High Temperature			R V-B-R V-B-R	
Out of Temperature Setting High Temperature			V-B-R	
Out of Temperature Setting			V-B-R V-B-R	
Out of Temperature Setting High Temperature Out of CO ₂ Setting			V-B-R V-B-R V-B-R	
Out of Temperature Setting High Temperature Out of CO ₂ Setting Water level Door open Electrical and Noise Level			V-B-R V-B-R V-B-R	
Out of Temperature Setting High Temperature Out of CO ₂ Setting Water level Door open Electrical and Noise Level	V		V-B-R V-B-R V-B-R	
Out of Temperature Setting High Temperature Out of CO ₂ Setting Water level Door open	V Hz		V-B-R V-B-R V-B-R - V-B	
Out of Temperature Setting High Temperature Out of CO ₂ Setting Water level Door open Electrical and Noise Level Power Supply			V-B-R V-B-R - V-B 230	
Out of Temperature Setting High Temperature Out of CO ₂ Setting Water level Door open Electrical and Noise Level Power Supply Frequency	Hz		V-B-R V-B-R - V-B 230 50	
Out of Temperature Setting High Temperature Out of CO ₂ Setting Water level Door open Electrical and Noise Level Power Supply Frequency Noise Level ⁵⁾ Options SafeCell UV System	Hz	MC0-170UVS-PE ⁶⁾	V-B-R V-B-R - V-B 230 50 29 Standard	Standard
Out of Temperature Setting High Temperature Out of CO ₂ Setting Water level Door open Electrical and Noise Level Power Supply Frequency Noise Level ^{5]} Options SafeCell UV System H ₂ O ₂ Decontamination Board	Hz	MCO-170HB-PE6)	V-B-R V-B-R V-B-R - V-B 230 50 29 Standard MCO-170HB-PE ⁶	Standard Standard
Out of Temperature Setting High Temperature Out of CO ₂ Setting Water level Door open Electrical and Noise Level Power Supply Frequency Noise Level ⁵⁾ Options SafeCell UV System H ₂ O ₂ Decontamination Board Electric Door Lock with Password	Hz		V-B-R V-B-R - V-B 230 50 29 Standard	Standard Standard
Out of Temperature SettingHigh TemperatureOut of CO2 SettingWater levelDoor openElectrical and Noise LevelPower SupplyFrequencyNoise Level ⁵⁾ OptionsSafeCell UV SystemH2O2 Decontamination BoardElectric Door Lock with PasswordH2O2 Vapour Generator	Hz	MCO-170HB-PE6)	V-B-R V-B-R - V-B-R 230 50 29 Standard MC0-170HB-PE ^{6]} MC0-170EL-PW ^{6]}	Standard
Out of Temperature SettingHigh TemperatureOut of CO2 SettingWater levelDoor openElectrical and Noise LevelPower SupplyFrequencyNoise Level ⁵⁾ OptionsSafeCell UV SystemH2O2 Decontamination BoardElectric Door Lock with PasswordH2O2 Reagent, pack of 6 bottles	Hz	MCO-170HB-PE6)	V-B-R V-B-R V-B-R - V-B 230 50 29 Standard MC0-170HB-PE ^{6]} MC0-170EL-PW ^{6]}	Standard Standard
Out of Temperature Setting High Temperature Out of CO ₂ Setting Water level Door open Electrical and Noise Level Power Supply Frequency Noise Level ⁵⁾ Options SafeCell UV System H ₂ O ₂ Decontamination Board Electric Door Lock with Password H ₂ O ₂ Vapour Generator H ₂ O ₂ Reagent, pack of 6 bottles Multiple Inner Doors	Hz	MCO-170HB-PE6)	V-B-R V-B-R V-B-R - V-B 230 50 29 29 Standard MC0-170HB-PE ^{6]} MC0-170EL-PW ^{6]}	Standard Standard
Out of Temperature SettingHigh TemperatureOut of CO2 SettingWater levelDoor openElectrical and Noise LevelPower SupplyFrequencyNoise Level ⁵⁾ OptionsSafeCell UV SystemH2O2 Decontamination BoardElectric Door Lock with PasswordH2O2 Reagent, pack of 6 bottlesMultiple Inner DoorsCO2 Gas Pressure Regulator	Hz	MCO-170HB-PE6)	V-B-R V-B-R V-B-R - V-B 230 50 29 Standard MC0-170HB-PE ^{6]} MC0-170EL-PW ^{6]}	Standard Standard
Out of Temperature SettingHigh TemperatureOut of CO2 SettingWater levelDoor openElectrical and Noise LevelPower SupplyFrequencyNoise Level ^{5]} OptionsSafeCell UV SystemH2O2 Decontamination BoardElectric Door Lock with PasswordH2O2 Reagent, pack of 6 bottlesMultiple Inner DoorsCO2 Gas Pressure RegulatorN2 Gas Pressure Regulator	Hz	MCO-170HB-PE6)	V-B-R V-B-R V-B-R - V-B 230 50 29 29 Standard MCO-170HB-PE ⁶⁾ MCO-170EL-PW ⁶⁾ MCO-H202-PE MCO-170ID-PW MCO-100L-PW	Standard Standard
Out of Temperature SettingHigh TemperatureOut of CO2 SettingWater levelDoor openElectrical and Noise LevelPower SupplyFrequencyNoise Level ⁵⁾ OptionsSafeCell UV SystemH2O2 Decontamination BoardElectric Door Lock with PasswordH2O2 Reagent, pack of 6 bottlesMultiple Inner DoorsCO2 Gas Pressure RegulatorN2 Gas Pressure RegulatorAutomatic CO2 Cylinder Changeover System	Hz	MCO-170HB-PE6)	V-B-R V-B-R V-B-R - V-B 230 50 29 29 Standard MCO-170HB-PE ⁶¹ MCO-170EL-PW ⁶¹ MCO-H202-PE MCO-170ID-PW MCO-10DL-PW - MCO-21GC-PW	Standard Standard
Out of Temperature SettingHigh TemperatureOut of CO2 SettingWater levelDoor openElectrical and Noise LevelPower SupplyFrequencyNoise Level ^{5]} OptionsSafeCell UV SystemH2O2 Decontamination BoardElectric Door Lock with PasswordH2O2 Reagent, pack of 6 bottlesMultiple Inner DoorsCO2 Gas Pressure RegulatorN2 Gas Pressure RegulatorAutomatic CO2 Cylinder Changeover SystemSemi-automatic one point Gas Calibration Kit	Hz	MCO-170HB-PE6)	V-B-R V-B-R V-B-R - V-B 230 50 29 29 Standard MC0-170HB-PE ⁶¹ MC0-170EL-PW ⁶¹ MC0-170ID-PW MC0-170ID-PW MC0-100L-PW - - MC0-21GC-PW MC0-SG-PW	Standard Standard
Out of Temperature SettingHigh TemperatureOut of CO2 SettingWater levelDoor openElectrical and Noise LevelPower SupplyFrequencyNoise Level ⁵⁾ OptionsSafeCell UV SystemH2O2 Decontamination BoardElectric Door Lock with PasswordH2O2 Reagent, pack of 6 bottlesMultiple Inner DoorsCO2 Gas Pressure RegulatorN2 Gas Pressure RegulatorAutomatic CO2 Cylinder Changeover SystemSemi-automatic one point Gas Calibration KitInCu saFe® Shelf	Hz	MCO-170HB-PE6)	V-B-R V-B-R V-B-R - V-B 230 50 29 29 Standard MC0-170HB-PE ^{6]} MC0-170EL-PW ^{6]} MC0-170ID-PW MC0-170ID-PW MC0-10DL-PW - - MC0-21GC-PW MC0-SG-PW MC0-170ST-PW	Standard Standard
Out of Temperature SettingHigh TemperatureOut of $CO_2$ SettingWater levelDoor openElectrical and Noise LevelPower SupplyFrequencyNoise Level ⁵⁾ OptionsSafeCell UV SystemH_2O_2 Decontamination BoardElectric Door Lock with PasswordH_2O_2 Reagent, pack of 6 bottlesMultiple Inner DoorsCO_2 Gas Pressure RegulatorN_2 Gas Pressure RegulatorN_2 Gas Pressure RegulatorAutomatic $CO_2$ Cylinder Changeover SystemSemi-automatic one point Gas Calibration KitInCu saFe® Half Tray System	Hz	MCO-170HB-PE6)	V-B-R V-B-R V-B-R - V-B 230 50 29 29 Standard MC0-170HB-PE ^{6]} MC0-170EL-PW ^{6]} MC0-170ID-PW MC0-170ID-PW MC0-100L-PW - - MC0-21GC-PW MC0-SG-PW MC0-170ST-PW	Standard Standard
Out of Temperature SettingHigh TemperatureOut of $CO_2$ SettingWater levelDoor openElectrical and Noise LevelPower SupplyFrequencyNoise Level 5j OptionsSafeCell UV SystemH $_2O_2$ Decontamination BoardElectric Door Lock with PasswordH $_2O_2$ Reagent, pack of 6 bottlesMultiple Inner DoorsCO $_2$ Gas Pressure RegulatorN $_2$ Gas Pressure RegulatorAutomatic $CO_2$ Cylinder Changeover SystemSemi-automatic one point Gas Calibration KitInCu saFe® ShelfInCu saFe® Half Tray SystemDouble Stacking Bracket*	Hz	MCO-170HB-PE6)	V-B-R V-B-R V-B-R - V-B 230 50 29 30 50 29 30 50 29 30 50 29 30 50 29 30 50 29 30 50 29 30 50 29 30 50 29 30 50 29 30 50 29 30 50 29 30 50 29 30 50 29 30 50 29 30 50 29 30 50 29 30 50 29 30 50 29 30 50 29 30 50 29 30 50 29 30 50 29 30 50 29 30 50 29 30 50 29 30 50 29 30 50 29 30 50 29 30 50 29 30 50 29 30 50 29 30 50 29 30 50 29 30 50 29 30 50 29 30 50 29 30 50 29 30 50 29 30 50 29 30 50 29 30 50 29 30 50 29 30 50 29 30 50 29 30 50 29 30 50 29 30 50 29 30 50 29 30 50 29 30 50 29 30 50 29 30 50 29 30 50 29 30 50 29 30 50 29 30 50 29 30 50 29 30 50 29 30 50 29 30 50 29 30 50 29 30 50 29 30 50 29 30 50 29 30 50 29 50 50 29 50 50 29 50 50 50 50 50 50 50 50 50 50 50 50 50	Standard Standard
Out of Temperature SettingHigh TemperatureOut of CO2 SettingWater levelDoor openElectrical and Noise LevelPower SupplyFrequencyNoise Level ⁵⁾ OptionsSafeCell UV SystemH2O2 Decontamination BoardElectric Door Lock with PasswordH2O2 Naper GeneratorH2O2 Reagent, pack of 6 bottlesMultiple Inner DoorsCO2 Gas Pressure RegulatorN2 Gas Pressure RegulatorAutomatic CO2 Cylinder Changeover SystemSemi-automatic one point Gas Calibration KitInCu saFe® ShelfInCu saFe® Half Tray SystemDouble Stacking Bracket*Stacking Plate*	Hz	MCO-170HB-PE6)	V-B-R V-B-R V-B-R - V-B 230 50 29 30 50 29 30 50 29 30 50 29 30 50 29 30 50 29 30 50 29 30 50 29 30 50 29 30 50 29 30 50 29 30 50 29 30 50 29 30 50 29 30 50 29 30 50 29 30 50 29 30 50 29 30 50 29 30 50 29 30 50 29 30 50 29 30 50 29 30 50 29 30 50 29 30 50 29 30 50 29 30 50 29 30 50 29 30 50 29 30 50 29 30 50 29 30 50 29 30 50 29 30 50 29 30 50 29 30 50 29 30 50 29 30 50 29 30 50 29 30 50 29 30 50 29 30 50 29 30 50 29 30 50 29 30 50 29 30 50 29 30 50 29 30 50 29 30 50 29 30 50 29 30 50 29 30 50 29 30 50 29 30 50 29 30 50 29 30 50 29 30 50 29 30 50 29 30 50 29 30 50 29 30 50 29 30 50 29 30 50 29 30 50 29 30 50 29 30 50 29 30 50 29 50 50 29 50 50 50 50 50 50 50 50 50 50 50 50 50	Standard Standard
Out of Temperature SettingHigh TemperatureOut of CO2 SettingWater levelDoor openElectrical and Noise LevelPower SupplyFrequencyNoise Level ⁵⁾ OptionsSafeCell UV SystemH2O2 Decontamination BoardElectric Door Lock with PasswordH2O2 Reagent, pack of 6 bottlesMultiple Inner DoorsCO2 Gas Pressure RegulatorN2 Gas Pressure RegulatorN2 Gas Pressure RegulatorSatemiautomatic one point Gas Calibration KitInCu saFe® ShelfInCu saFe® Half Tray SystemDouble Stacking Bracket*Stacking Plate*Roller Base	Hz	MCO-170HB-PE6)	V-B-R V-B-R V-B-R - V-B 230 50 29 30 50 29 30 50 29 30 50 29 30 50 29 30 50 29 30 50 29 30 50 29 30 50 29 30 50 29 30 50 29 30 50 29 30 50 29 30 50 29 30 50 29 30 50 29 30 50 29 30 50 29 30 50 29 30 50 29 30 50 29 30 50 29 30 50 29 30 50 29 30 50 29 30 50 29 30 50 29 30 50 29 30 50 29 30 50 29 30 50 29 30 50 29 30 50 29 30 50 29 30 50 29 30 50 29 30 50 29 30 50 29 30 50 29 30 50 29 30 50 29 30 50 29 30 50 29 30 50 29 30 50 29 30 50 29 30 50 29 30 50 29 30 50 29 30 50 29 30 50 29 30 50 29 30 50 29 30 50 29 30 50 29 30 50 29 30 50 29 30 50 29 30 50 29 30 50 29 30 50 29 30 50 29 30 50 29 30 50 29 30 50 29 30 50 29 50 50 29 50 50 29 50 50 50 50 50 50 50 50 50 50 50 50 50	Standard Standard
Out of Temperature SettingHigh TemperatureOut of CO2 SettingWater levelDoor openElectrical and Noise LevelPower SupplyFrequencyNoise Level ⁵⁾ OptionsSafeCell UV SystemH2O2 Decontamination BoardElectric Door Lock with PasswordH2O2 Reagent, pack of 6 bottlesMultiple Inner DoorsCO2 Gas Pressure RegulatorN2 Gas Pressure RegulatorAutomatic CO2 Cylinder Changeover SystemSemi-automatic one point Gas Calibration KitInCu saFe® ShelfInCu saFe® Half Tray SystemDouble Stacking Bracket*Stacking Plate*Roller BaseRoller bottle rack mounting kit	Hz	MCO-170HB-PE6)	V-B-R V-B-R V-B-R - V-B 230 50 29 30 50 29 30 50 29 30 50 29 30 50 29 30 50 29 30 50 29 30 50 29 30 50 29 30 50 29 30 50 29 30 50 29 30 50 29 30 50 29 30 50 29 30 50 29 30 50 29 30 50 29 30 50 29 30 50 29 30 50 29 30 50 29 30 50 29 30 50 29 30 50 29 30 50 29 30 50 29 30 50 29 30 50 29 30 50 29 30 50 29 30 50 29 30 50 29 30 50 29 30 50 29 30 50 29 30 50 29 30 50 29 30 50 29 30 50 29 30 50 29 30 50 29 30 50 29 30 50 29 30 50 29 30 50 29 30 50 29 30 50 29 30 50 29 30 50 29 30 50 29 30 50 29 30 50 29 30 50 29 30 50 29 30 50 29 30 50 29 30 50 29 30 50 29 30 50 29 30 50 29 30 50 29 30 50 29 30 50 29 30 50 29 30 50 29 30 50 29 30 50 29 50 50 29 50 50 50 50 50 50 50 50 50 50 50 50 50	Standard Standard
Out of Temperature SettingHigh TemperatureOut of CO2 SettingWater levelDoor openElectrical and Noise LevelPower SupplyFrequencyNoise Level ⁵⁾ OptionsSafeCell UV SystemH2O2 Decontamination BoardElectric Door Lock with PasswordH2O2 Reagent, pack of 6 bottlesMultiple Inner DoorsCO2 Gas Pressure RegulatorN2 Gas Pressure RegulatorAutomatic CO2 Cylinder Changeover SystemSemi-automatic one point Gas Calibration KitInCu saFe® ShelfInCu saFe® Half Tray SystemDouble Stacking Bracket*Stacking Plate*Roller BaseRoller bottle rack mounting kitAutomatic water supply system kit	Hz	MCO-170HB-PE6)	V-B-R V-B-R V-B-R - V-B 230 50 29 30 50 29 30 50 29 30 50 29 30 50 29 30 50 29 30 50 29 30 50 29 30 50 29 30 50 29 30 50 29 30 50 29 30 50 29 30 50 29 30 50 29 30 50 29 30 50 29 30 50 29 30 50 29 30 50 29 30 50 29 30 50 29 30 50 29 30 50 29 30 50 29 30 50 29 30 50 29 30 50 29 30 50 29 30 50 29 30 50 29 30 50 29 30 50 29 30 50 29 30 50 29 30 50 29 30 50 29 30 50 29 30 50 29 30 50 29 30 50 29 30 50 29 30 50 29 30 50 29 30 50 29 30 50 29 30 50 29 30 50 29 30 50 29 30 50 29 30 50 29 30 50 29 30 50 29 30 50 29 30 50 29 30 50 29 30 50 29 30 50 29 30 50 29 30 50 29 30 50 29 30 50 29 30 50 29 30 50 29 30 50 29 30 50 29 30 50 29 30 50 29 50 50 29 50 50 50 50 50 50 50 50 50 50 50 50 50	Standard Standard
Out of Temperature Setting           High Temperature           Out of CO2 Setting           Water level           Door open           Electrical and Noise Level           Power Supply           Frequency           Noise Level ⁵⁾ Options           SafeCell UV System           H2O2 Decontamination Board           Electric Door Lock with Password           H2O2 Vapour Generator           H2O2 Reagent, pack of 6 bottles           Multiple Inner Doors           CO2 Gas Pressure Regulator           N2 Gas Pressure Regulator           Automatic CO2 Cylinder Changeover System           Semi-automatic one point Gas Calibration Kit           InCu saFe® Shelf           InCu saFe® Half Tray System           Double Stacking Bracket*           Stacking Plate*           Roller Base           Roller bottle rack mounting kit	Hz	MCO-170HB-PE6)	V-B-R V-B-R V-B-R - V-B 230 50 29 30 50 29 30 50 29 30 50 29 30 50 29 30 50 29 30 50 29 30 50 29 30 50 29 30 50 29 30 50 29 30 50 29 30 50 29 30 50 29 30 50 29 30 50 29 30 50 29 30 50 29 30 50 29 30 50 29 30 50 29 30 50 29 30 50 29 30 50 29 30 50 29 30 50 29 30 50 29 30 50 29 30 50 29 30 50 29 30 50 29 30 50 29 30 50 29 30 50 29 30 50 29 30 50 29 30 50 29 30 50 29 30 50 29 30 50 29 30 50 29 30 50 29 30 50 29 30 50 29 30 50 29 30 50 29 30 50 29 30 50 29 30 50 29 30 50 29 30 50 29 30 50 29 30 50 29 30 50 29 30 50 29 30 50 29 30 50 29 30 50 29 30 50 29 30 50 29 30 50 29 30 50 29 30 50 29 30 50 29 30 50 29 30 50 29 30 50 29 30 50 29 50 50 29 50 50 50 50 50 50 50 50 50 50 50 50 50	Standard Standard

Appearance and specifications are subject to change without notice.

#### Models: MCO-170AIC-PE series | MCO-230AIC-PE series | MCO-80IC-PE

	IncuSafe CO ₂ incubators		IncuSafe Reach In CO2 incubator		
MC0-230AIC-PE	MCO-230AICUV-PE	MC0-230AICUVH-PE	MC0-80IC-PE		
	770 x 730 x 905		986 x 853 x 2040		
	643 x 523 x 700		806 x 693 x 1524		
	230		851		
	90		275		
	AT +5 ~ +50, ±0.1		AT +5 to 50 (AT; 20°C to 35°C)		
	±0.25		±0.5		
	0 ~ 20, ±0.15		0 ~ 20, ±0.15		
	95, ±5		Normal mode; >80% R.H., High mode; > 90% R.H.		
	<b>T</b> I 1.1		The second s		
	Thermistor Dual IR		IR		
	LCD touch screen		LED		
	ed Steel (rear cover not paint		Painted steel		
Stain	less Steel Copper-Enriched A	lloy	SS copper alloyed		
	Extruded polystyrene		PUF		
Di	rect Heat & Air Jacket Systen	٦	N (laminar airflow)		
	1		1 double paned glass		
Optional	Optional	Standard	N		
	Standard		Υ		
	stight - made of tempered gla		Option		
4 x Sta	inless Steel Copper-enriched	Alloy	5		
	620 x 450 x 12		30		
	7		150		
	10		5		
	1		2		
	Rear Upper Left 30		Left and right hand side 40		
			+0		
	R		R		
	V-B-R		V-B-R		
	V-B-R		V-B-R		
	V-B-R		V-B-R		
	-		V		
	V-B		V		
	230		230		
	50		50		
	25		33		
MCO-170UVS-PE 6]	Standard	Standard	MC0-80UVS-PE		
MC0-170HB-PE ^{6]} MC0-170EL-PW ^{6]}	MC0-170HB-PE ^{6]} MC0-170EL-PW ^{6]}	Standard Standard	-		
MCU-1/UEL-PW	MCO-HP-PW 6)	Standard			
	MCO-H2O2-PE				
	-		MCO-80ID-PW (5 small doors)		
	MCO-100L-PW		MCO-100L-PW		
	-		MCO-80GC-PW		
	MCO-21GC-PW		-		
	MCO-SG-PW		MCO-80ST-PW		
	MC0-230ST-PW		-		
	MCO-35ST-PW		-		
	MCO-170PS-PW		-		
MCO-230SB-PW			-		
	MCO-230RB-PW		-		
	-		MCO-80RBS-PW		
	-		MCO-80AS-PW		
	MCO-420MA-PW		MCO-420MA-PW		

Notes:
1) Exterior dimensions of main cabinet only, excluding handle and other external projections
2.3 & 4.1 Ambient temperature 23°C, setting 37°C, CO₂ 5%, O₂ 5%, no load
5) Nominal value

Requires MCO-170HB-PE, MCO-170EL-PW, MCO-HP-PW and SafeCell UV option for H₂O₂ decontamination
 Can only be fitted with one communications interface.

* If stacking two incubators, make sure the double-stacking dedicated securing hardware and spacer are used.

35

mm iliters kg iliters constant	MC0-170M-PE	MC0-170MUV-PE 620 x 710 x 905 490 x 523 x 665 161 79 AT +5 ~ +50, ±0.1 ±0.25 0 ~ 20, ±0.15	MC0-170MUVH-i			
mm liters kg Constant of the second s		490 x 523 x 665 161 79 AT +5 ~ +50, ±0.1 ±0.25 0 ~ 20, ±0.15				
liters kg °C °C % %		161 79 AT +5 ~ +50, ±0.1 ±0.25 0 ~ 20, ±0.15				
kg / / / / / / / / / / / / / / / / / / /		79 AT +5 ~ +50, ±0.1 ±0.25 0 ~ 20, ±0.15				
°C            °C            %		AT +5 ~ +50, ±0.1 ±0.25 0 ~ 20, ±0.15				
°C % %		±0.25 0 ~ 20, ±0.15				
°C % %		±0.25 0 ~ 20, ±0.15				
%		0~20,±0.15				
%			±0.25			
		4 40 100 55 5.5	0 ~ 20, ±0.15			
%RH		1 -18 and 22 - 80, ±0.2				
		95, ±5				
		Thermistor				
		Dual IR				
		Stabilized Zirconia Sensor				
		LCD Touch Screen				
	F	ainted Steel (rear cover not painted)				
		•				
		Extruded polystyrene				
aty		1				
1.7	Optional	Optional	Standard			
		•	otandaru			
atv						
· ·						
49						
Ømm		11				
giiiii	(P - Pomot		r Alarm)			
	(K – Kennot					
		V-D				
V		230				
d D		۷				
	MC0-1701 N/S DE 6	Standard	Standard			
			Standard			
			Standard			
	MUGU-I/UEL-PW -'		)-HP-PW ⁶⁾			
	MCO-H2O2-PE					
	Standard					
	MC0-100L-PW					
	MC0-100L-PW					
	MC0-21GC-PW					
			CO-SG-PW			
			-170ST-PW			
			)-25ST-PW			
		MC0-170PS-PW				
		MCO-170SB-PW				
		MCO-	170RB-PW			
	V         I           qty         I           Qmm         I           V         I           Hz         I           I         I           I         I           I         I           I         I           I         I           I         I           I         I           I         I           I         I           I         I           I         I           I         I           I         I           I         I           I         I      I <td>S         qty         Qptional         qty         <t< td=""><td>Painted Steel [rear cover not painted]         Staintess Steel Copper-Enriched Alloy         Extruded polystyrene         qty       1         Optional       Optional         qty       4 gastight-made of tempered glass         qty       3 x Stainless Steel Copper-enriched Alloy         mm       470 x 450 x 12         kg       7         qty       10         qty       1         Ømm       30         (R = Remote Alarm, V = Visual Alarm, B = Buzze         R       V-B-R         V       V-B-R         V-B-R       V-B-R         V-B-R       V-B-R         V-B-R       V-B-R         V       230         Hz       50         dB       25         MC0-170UVS-PE ^[]       Standard         MC0-170EL-PW ^[]       MC0-170HB-PE ^[]         MC0-170EL-PW ^[]       MC0         MC0       MC0         &lt;</td></t<></td>	S         qty         Qptional         qty         qty <t< td=""><td>Painted Steel [rear cover not painted]         Staintess Steel Copper-Enriched Alloy         Extruded polystyrene         qty       1         Optional       Optional         qty       4 gastight-made of tempered glass         qty       3 x Stainless Steel Copper-enriched Alloy         mm       470 x 450 x 12         kg       7         qty       10         qty       1         Ømm       30         (R = Remote Alarm, V = Visual Alarm, B = Buzze         R       V-B-R         V       V-B-R         V-B-R       V-B-R         V-B-R       V-B-R         V-B-R       V-B-R         V       230         Hz       50         dB       25         MC0-170UVS-PE ^[]       Standard         MC0-170EL-PW ^[]       MC0-170HB-PE ^[]         MC0-170EL-PW ^[]       MC0         MC0       MC0         &lt;</td></t<>	Painted Steel [rear cover not painted]         Staintess Steel Copper-Enriched Alloy         Extruded polystyrene         qty       1         Optional       Optional         qty       4 gastight-made of tempered glass         qty       3 x Stainless Steel Copper-enriched Alloy         mm       470 x 450 x 12         kg       7         qty       10         qty       1         Ømm       30         (R = Remote Alarm, V = Visual Alarm, B = Buzze         R       V-B-R         V       V-B-R         V-B-R       V-B-R         V-B-R       V-B-R         V-B-R       V-B-R         V       230         Hz       50         dB       25         MC0-170UVS-PE ^[] Standard         MC0-170EL-PW ^[] MC0-170HB-PE ^[] MC0-170EL-PW ^[] MC0         MC0       MC0         <			

Appearance and specifications are subject to change without notice.

Exterior dimensions of main cabinet only. excluding handle and other external projections
 2.3 & 4) Ambient temperature 23°C, setting 37°C, CO₂ 5%, O₂ 5%, no load
 Nominal value - Background noise 20dB
 Requires MCO-170HB-PF, MCO-170EL-PW, MCO-HP-PW and SafeCell UV option for H₂O₂ decontamination
 Can only be fitted with one communications interface.

