



Model Ranges:

Cryogenic Freezers
TwinGuard ULT Freezers
VIP ECO ULT Freezers
Biomedical Freezers
MPR Pharmaceutical Refrigerators
IncuSafe CO₂ & Multigas Incubators
MIR Heated and Cooled Incubators

PHCbi Biomedical products are designed to meet the demands of the pharmaceutical & biotechnology industries providing reliability, accuracy, and sample security to facilitate cutting-edge research and drug discovery.



Innovative solutions for the Pharmaceutical Industry

Table of contents

Best storage temperature uniformity

Step into the world of validation





Find the right laboratory equipment for your needs	4
Cryogenic Freezers (-150°C)	6
Isothermal Freezers (-190°C)	7
TwinGuard and VIP ECO ULT Freezers (-86°C)	8
Biomedical Freezers	12
MPR Pharmaceutical Refrigerators	13
MPR Pharmaceutical Refrigerators with Freezer	13
IncuSafe CO ₂ & Multigas incubators	14
MIR Heated and Cooled Incubators	17
Validation	24



Cryogenic Freezers

-150°C / -152°C Ultra-low Temperature Freezers

Twin*Guard*ULT Freezers

-86°C ULT Freezers

Biomedical Freezers

-30°C / -40°C Freezers

The most uniform storage temperatures for cryopreservation solutions

- No cross contamination.
- Safe and convenient usability.
- Specially designed cascade refrigeration system.
- Low operational costs.
- VIP PLUS vacuum insulation maximises storage capacity.

The safest ultra-low temperature freezers for the storage of high value samples

- Dual Cooling refrigeration system for ultimate sample protection.
- Intelligent 'ECO mode' operation results in lower running costs.
- Vacuum release port for improved accessibility.
- VIP PLUS vacuum insulation maximises storage capacity.

Stable environment with extensive storage possibilities

- Low running costs.
- HC Refrigerants provide more efficient cooling due to a high latent heat of evaporation.
- Direct cooling system for uniform temperature control.
- Full-height storage containers on each shelf.
- Low environmental impact.

equipment for your needs







MPR Pharmaceutical Refrigerators

IncuSafe CO₂ & Multigas incubators

Incubators from 49 litres to 230 litres

IncuSafe CO₂ Reach-in Incubator

Uniform storage temperature for the most demanding applications

- Available in a range of sizes and with swing or sliding door options.
- Excellent temperature stability and uniformity.
- Wide temperature range.
- Powerful and responsive refrigeration system.

Optimising cell culture outcomes and reproducibility


- Integrated shelf-supports.
- Full-colour LCD touch screen.
- USB port.
- Excellent control of O₂, CO₂ and temperature.
- Dew stick prevents condensation.
- Removable, easy-to-clean, humidifying pan.
- Certified as a Class IIa Medical Device.

Large-scale cell culture CO₂ Incubator

- Superior temperature and CO₂ control.
- Rapid recovery times.
- Exceptionally low CO₂
 consumption rates.
- Reach-in design with large, 851-litre capacity.

Cryogenic Freezers

Cryogenic Freezers are well-known for maintaining uniform temperatures at -150°C for the reliable, long-term preservation of cells and tissues. With thin vacuum insulation panel (VIP) walls, the MDF-C2156VAN Cryogenic Freezer can achieve more storage capacity than a conventionally insulated freezer without increasing footprint, while also maintaining superior temperature uniformity.

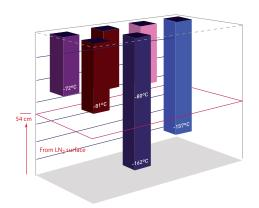


CRYOGENIC FREEZERS PROMOTE SAMPLE STABILITY

A uniformity of +/-5°C in our mechanically refrigerated **Cryo**genic Freezers is far superior to the top-to-bottom temperature uniformity provided by liquid nitrogen vapour phase storage, without the concern of cross-contamination often associated with liquid nitrogen (liquid phase storage).

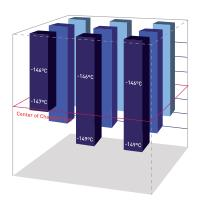
Liquid Nitrogen freezer

(Traditional vapour phase)



MDF-C2156VAN

 $mechanically\ refrigerated\ \textbf{Cryo} genic\ Freezer$




Comparison of temperature distribution in a liquid nitrogen freezer (vapour phase) and PHCbi's MDF-C2156VAN mechanically refrigerated Cryogenic Freezer. The graph shows temperatures at different locations within the chamber. This data demonstrates that 100% of the MDF-C2156VAN storage space maintains uniform storage temperatures safely below -130°C, while temperature in the LN $_2$ vapour system is dependent on storage location.

CBS Isothermals



PHCbi also offers Isothermal Carousel Liquid Nitrogen Vapor Storage system which combines the innovative -190°C isothermal design with a small opening and an interior rotating carousel. The system has a small opening which helps to reduce liquid nitrogen consumption, ensures the lid is both lightweight and user-friendly and keeps temperatures in the freezer consistently low. With improved operation and design, the system provides superior temperature uniformity for maximum sample preservation. In addition, a unique patented liquid nitrogen jacket allows samples to stay cool without coming into contact with liquid nitrogen.

Standard square rack configuration V-1500AB



KEY ADVANTAGES


- 1) Dry storage freezer.
- 2) Unique patented liquid nitrogen jacket allows for no liquid in sample storage space and improves user safety.
- 3) Reduced exposure to room temperatures.
- 4) Superior temperature uniformity.
- 5) No risk of cross-contamination through liquid nitrogen contact.
- 6) Carousel is rotated from outside of the freezer eliminating risk of injury or temperature fluctuations.
- 7) Manufactured to ISO 13485 standards.

TwinGuard ULT Freezers

TwinGuard Ultra Low Temperature Freezers with Dual Cooling Technology offer the highest level of security for high-value samples. Alongside exceptional ease-of-use and data monitoring, the Dual Cooling System provides the highest level of protection through the use of two independent refrigeration systems. If one system unexpectedly fails, the other can maintain the freezer's temperature uniformly in the -70°C range. Developed for use with conventional inventory racks and boxes, the TwinGuard Series is ideal for storage of sensitive, high-value samples.

SCIENTIFIC APPLICATIONS

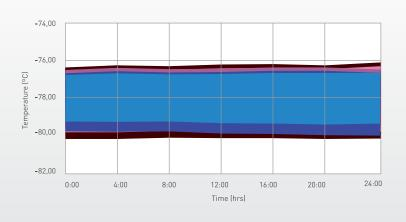
- Temperature sensitive samples such as therapeutics and biospecimens.
- Samples needing to retain viability such as stem cells, engineered tissue, organs, vaccines, hybrodmas, cancer cells or fibroblasts.
- Longitudinal study samples.
- Important medical research samples.
- Valuable pharmaceutical products.
- Clinical trial samples.
- Pathogenic samples within high security laboratories.



PRESERVE SAMPLE INTEGRITY FOR BETTER END PRODUCTS

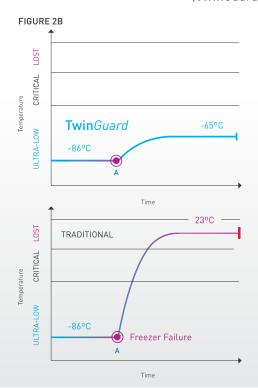
Uneven interior temperatures can lead to a loss in sample integrity. Freezers with uniform, stable temperatures and quick recovery times provide the best protection for your samples, ensuring reliable preservation while quarding against degradation.

FIGURE 2A - MDF-DU702VX; 9 POINT TEMPERATURE MAPPING



-86°C ULTRA-LOW FREEZERS

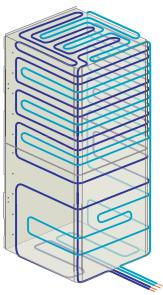
[TwinGuard]



DUAL COOLING SYSTEM

Within **Twin***Guard*'s refrigeration system, efficient ultralow cooling is achieved through two independent evaporator circuits surrounding the interior chamber.

Two independent evaporator circuits



Dual Cooling System Upright freezers

-86°C



• The Dual Cooling System offers the highest level of security through the use of two independent refrigeration systems. If one system unexpectedly fails the other can maintain the freezer at the -70°C range.

ENHANCED USE & INTELLIGENT SECURITY

The freezers are managed and monitored by an integrated microprocessor controller with a comprehensive alarm system and diagnostic functions. Status and control of parameters are accessible via an LCD information centre.

The EZlatch, on the upright models, makes access to stored samples even easier. A colour LCD touch panel allows full user control, even with gloved hands, while the USB port makes transferring logged data to a PC convenient.

FILTERLESS DESIGN

The filterless construction of the freezers reduces routine maintenance time by eliminating the need for regular cleaning of filters.

SUPERIOR FOOTPRINT

Twin*Guard* Ultra-Low Temperature Freezers with space-saving VIP insulation deliver exceptional cooling performance and durability for storing valuable research and clinical samples.

VIP ECO ULT Freezers

VIP ECO Ultra Low Temperature Freezers with natural refrigerants minimise energy consumption, reduce environmental impact and save money. Innovative technology and Class IIa Medical Device Certification provide secure storage of valuable research and clinical samples. The VIP vacuum insulation ensures an optimal footprint to storage capacity ratio.

The **VIP ECO** ULT Freezers use vacuum insulation panel (VIP) technology reducing wall thickness by around 50%, achieving 30% more storage capacity, and reducing the average cost per box stored. Leveraging the power of natural hydrocarbon refrigerants also allows the **VIP ECO** ULT Freezers to use smaller compressors, and reduce energy consumption. The natural hydrocarbon refrigerants combined with VIP insulation technology also help the environment by reducing the carbon footprint with up to 40% fewer emissions.

MDF-DU502VH and MDF-DU702VH Freezers are certified as a Class IIa Medical Device (93/42/EEC and 2007/47/EC) for medical purposes of storing cells, tissues, organs and embryos.



Model: MDF-DU702VH-PE







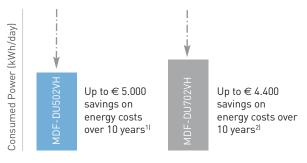


REDUCED RUNNING COSTS

VIP ECO Ultra Low Temperature Freezers, with reduced power consumption, have the benefit of much lower running costs. They also dissipate less heat, reducing air conditioning requirements for further cost savings.

- 1) Model MDF-DU702VH-PE [728 litres] compared to MDF-LI73V at set value -80°C 23°C ambient, no load, 230V 50Hz, € 0.12/kWh. Actual energy use and savings will depend on operating conditions and price of electricity paid.
- 2) Model MDF-DU502VH-PE (526 litres) compared to MDF-U53V at set value -80°C, 23°C ambient, no load, 230V 50Hz. € 0.12/kWh. Actual energy use and savings will depend on operating conditions and price of electricity paid.

MDF-DU502VH up to 55% more efficient MDF-DU702VH up to 46% more efficient



*MDF-DU702VH compared to existing PHCbi models of equivalent size.

EXTREMELY LOW ENVIRONMENTAL IMPACT

Naturally occurring hydrocarbon (HC) refrigerants used within the VIP ECO ULT Freezers are non ozone depleting, have short atmospheric lifetimes and have extremely low global warming potentials (GWP's). This makes the freezers very environmentally friendly so they are an ideal solution for complying with objectives for reduced carbon footprints.

Models: MDF-DU900V-PF

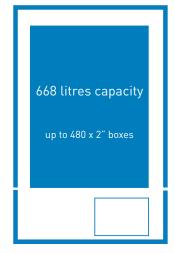
VIP ULT Freezers

VIP ULT Freezers represent an industry leading combination of refrigeration, control, alarm, monitoring and accessibility for reliable sample preservation.

HIGHEST BOX CAPACITY

The use of highly efficient VIP PLUS insulation optimizes interior volume in the smallest footprint possible. This ensures the most efficient use of space for up to 40%* more 2" box storage capacity within the same footprint.

WHICH FREEZER WILL YOU CHOOSE?





Conventional Freezer

VIP ULT Freezer With VIP Insulation





EZlatch

The EZLatch door handle on the MDF-DU900V makes access to stored samples even easier. Designed to open with minimal effort and repeatedly stress tested to ensure endurance.







^{*}MDF-DU900V-PE compared with PHCbi model with an equivalent footprint

Biomedical -30°/-40°C Freezers

HIGH PERFORMANCE FREEZERS WITH OPTIMAL TEMPERATURE UNIFORMITY

The Biomedical Freezers are designed for long or intermediate-term storage at temperatures as low as -40°C. Constructed with time-tested laboratory and clinical-grade refrigeration systems, these freezers are ideal for the storage of a wide variety of samples including enzymes, biologics and medicines.

RAPID TEMPERATURE RECOVERY MAINTAINS UNIFORMITY

The rapid pull-down speeds of our Biomedical Freezers ensures that the effects of door openings are minimized. Uniform temperatures are maintained throughout the chamber through direct cooling. The inner chamber temperature offers outstanding uniformity and stability without temperature spikes.



Microprocessor controls: Configure temperature set-

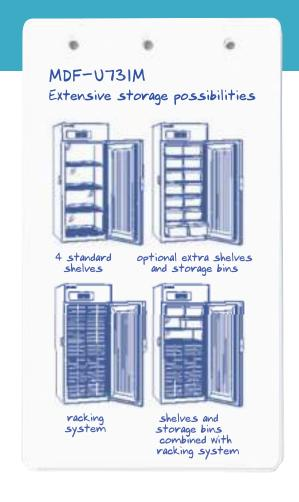
Configure temperature setpoints, alarms, monitoring, and diagnostic functions through a digital display.



Sample storage freezer bins:

For all -30°C & -40°C freezers a wide variety of storage solutions are available. From shelves to racks and / or bins.





MPR Pharmaceutical Refrigerators

MPR PHARMACEUTICAL REFRIGERATORS OFFER A COMPLETE SOLUTION FOR THE MOST DEMANDING REQUIREMENTS FOR STORAGE OF PHARMACEUTICALS, MEDICINES, VACCINES, AND OTHER TEMPERATURE-SENSITIVE APPLICATIONS.

MPR Pharmaceutical Refrigerators are specially designed to comply with pharmaceutical regulations. Exceptional temperature uniformity is paired with easy calibration access to meet critical validated storage regulations. A thermistor sensor monitors temperature inside the chamber, while microprocessor controls ensure that an accurate set temperature is maintained. Even with frequent door openings, the circulation fan provides rapid temperature recovery for a stable preservation environment unaffected by ambient temperature.

Adjustable shelves
[MPR-721/1411]
The height adjustable
shelves can be arranged
to accommodate a variety
of sample types and
specimen racks.

Drawer type (MPR-721R/1411R)
The "R" models are fitted with pull-out drawers.
With a profile of 100mm and 530mm front to back,
these drawers are deep enough to hold large bottles
or reagent kits. They also allow convenient, spaceefficient storage and management of patient
medications and other items.



Model: MPR-1411R-PE

A COMPLETE STORAGE SOLUTION: REFRIGERATOR AND FREEZER IN ONE UNIT.

The MPR Pharmaceutical Refrigerators with Freezer combine high performance refrigeration with a -30°C freezer environment in one unit. These models feature dual temperature zones that are provided by separate refrigeration systems for fridge and freezer section. The multi-door design reduces temperature fluctuation during door openings.

IncuSafe CO₂ & Multigas Incubators

IncuSafe CO₂ & Multigas Incubators, with innovative technologies, offer outstanding quality in performance to maximise cell culture productivity and provide optimum results with reproducibility to meet the demands of todays varied cell culture applications.















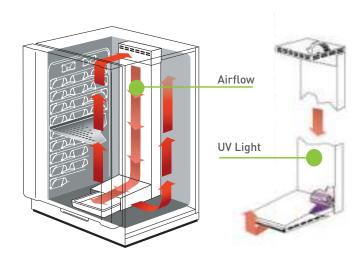


ACTIVE BACKGROUND DECONTAMINATION

During cell culture, inCu-saFe and SafeCell UV actively prevent contamination The exclusive inCu-saFe copperenriched stainless steel alloy interior offers the germicidal properties of copper and the durability of stainless steel. The optional, isolated, SafeCell UV lamp decontaminates circulating air and water in the humidifying pan, without harming cultured cells.

ULTRAVIOLET LIGHT AND COPPER-ENRICHED STAINLESS STEEL INTERIOR REDUCE THE CHANCE OF CONTAMINATION

To further prevent contamination in the incubator, PHCbi implemented a unique SafeCell ultraviolet (UV) system. SafeCell UV technology uses a programmable ultraviolet lamp that sterilises air and the humidity water pan without affecting cell cultures. It inhibits the growth of all contaminants including mycoplasma without costly HEPA filter air scrubbers which are ineffective on particles less than 0.3 microns.





InCu-saFe Interiors

- InCu-saFe fights off surface contamination and does not corrode like solid copper surfaces
- O Easier visibility with better looking interior
- Standard feature with IncuSafe
 Incubators at no additional cost





Pure Copper Interiors

- Will corrode over time (humid environment turns it into green cupric oxide, which may prove to be lethal to cells)
- Contamination difficult to detect due to less visibility
- More expensive and difficult to maintain

CONSISTENT AND UNIFORM ENVIRONMENT FOR CELL GROWTH

IncuSafe CO_2 & Multigas Incubators combines a Direct Heat System with an Air jacket heating system that surrounds the inner walls with a natural convection airflow to achieve exceptional temperature uniformity within the chamber. Combined with a dual infrared sensor for unprecedented control over CO_2 gas levels, the incubator provides a stable environment for cell growth even with multiple door openings daily.



CONDENSATION MANAGEMENT

With a unique antibacterial coating the 'dew stick'-controlled by Peltier technology - condenses water vapour on its surface, which then drips into the humidifying pan, preventing unwanted condensation in the chamber and possible contamination.

RAPID HYDROGEN PEROXIDE DECONTAMINATION REDUCES EXPERIMENTAL DOWNTIME

With our hydrogen peroxide technology, achieve complete decontamination 8X faster than conventional high heat methods. The cycle completes in just 3 hours including the final ultraviolet decomposition of H_2O_2 into water and oxygen for easy clean-up. This allows researchers to get back to their cell culture work the same day and allows companies to achieve faster drug discoveries.

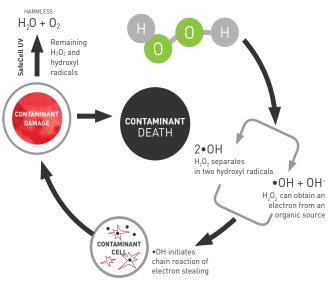
PRECISE CO₂ CONTROL & RECOVERY

The single beam, dual detector IR CO_2 sensor offers continuous calibration for excellent control, accuracy and stability. The sensor simultaneously measures sample and reference wavelengths for continuous auto-zero calibration. The ceramic-based sensor is unaffected by moderate changes in temperature and relative humidity and is linked to the P.I.D. controller for fast recovery times.

ZIRCONIA 02 SENSOR

The more O_2 passes through the Zirconia sensor, the more electrical current is induced. This creates a signal to inject more N_2 , for when samples require low oxygen levels or to inject more O_2 for when samples require elevated oxygen levels.




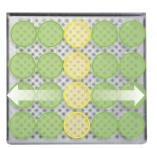


IncuSafe Incubators are designed with ease of use and efficiency in mind. By delivering a user friendly cell culture incubator with responsive systems and processes we can help make your work as simple as possible.

MORE SPACE FOR MORE CULTURES

In a laboratory environment it is important to make the most of all the space available. With integrated shelf supports the **IncuSafe** MCO-170AIC CO₂ incubators provide space for up to 25% more culture vessels.*





^{*} Compared to previous 170 litre CO₂ incubators.

The IncuSafe Incubator design delivers exceptional ease of use, effortless maintainance, and outstanding performance with multi-level contamination control.



USB PORT

Optimise cell culture protocols and adhere to standard operating procedures by conveniently transferring data to a USB memory stick to pass on to a PC. Logged parameters include chamber temperature, CO_2 level, O_2 level, door open status and alarms.

INTEGRATED SHELF SUPPORTS

The MCO-170AIC, MCO-230AIC and MCO-170M incubators have less removable parts than the traditional incubators. The interior design with integrated shelf supports makes it easier to clean which saves valuable time and reduces the risk of contamination.



MEDICAL DEVICE DIRECTIVE

MCO-170AIC | MCO-230AIC | MCO-170M Series are certified as a Class IIa Medical Device (93/42/EEC and 2007/47/EC) for medical purposes of culturing cells, tissues, organs and embryos.





IncuSafe MCO-80IC REACH-IN INCUBATOR

Sometimes your pharmaceutical research may call for large scale processing. With the **IncuSafe** MCO-80IC large scale reach-in incubator, take your cell culture needs to greater levels by growing more cell lines at once. Improved decontamination technologies (24/7 Active Background Decontamination control with optional UV light) and $\rm CO_2$ and temperature sensors allow for faster turnaround and higher cell yield.

Model: MCO-80IC-PE

MIR Heated and Cooled Incubators

Quality control and testing is an important aspect of pharmaceutical development. With our heated and cooled incubators, achieve optimal temperature configuration for a variety of protocols, including QA / QC, microbiology and stability conditioning.

Models:

MIR-163H-PE | MIR-263H-PE MIR-154-PE | MIR-254-PE | MIR-554-PE





Validation & qualification SOLUTIONS

Keeping up with evolving regulations that are constantly becoming stricter can be a daunting task. When it comes to your laboratory equipment it is important to know that it will pass compliance checks and that the manufacturer has years of experience in validation training and services. PHCbi is a vertical component manufacturer that can provide turn-key solutions for validation and qualification in accordance with all current regulations and specific customer requirements and applications.

Validation Solutions

Turn key solutions available for:

- Ultra-Low Freezers
- Cryogenic Freezers
- Medical Freezers
- Pharmaceutical refrigerators
- Incubators
- Ovens
- Autoclaves
- Environmental test chambers



PHCbi VALIDATION SOLUTIONS

	In-house	Third party	Manufacturer
Equipment experience	Broad based	Broad based	Most PHCbi specific experience
Up to date technical info	General knowledge	General knowledge	Direct updates
Unexpected service issues	Time delay	Time delay	Immediate solutions
Time consuming	More prep. time	More prep. time	Most experience
Knowledge of industry standards	High level	Broad based	Best applicable knowledge

INSTALLATION AND OPERATIONAL QUALIFICATION (IOQ)

PHCbi offers onsite validation of PHCbi manufactured equipment via Installation and Operational Protocol (IOQ).

1) INSTALLATION QUALIFICATION (IQ)

Verifies and documents the equipment installation to be compliant with the manufacturer's requirements and specifications.

2) OPERATIONAL QUALIFICATION (OQ)

Verifies and documents the full functional operation of the installed equipment (as specified by PHCbi or other OEM supplied equipment). Temperature performance will be mapped over a continuous 24-hr period. Data produced will be compared with manufacturer's published equipment specification. Product specific parameters such as the $\rm CO_2/O_2$, %RH, etc can be included within the relevant equipment IOQ protocol.

3) PROCESS QUALIFICATION (PQ)

Usually conducted and performed by the end-user as the equipment will be in an environment where specific user conditions apply, i.e., the customer's actual production or product processing area. The PQ will make reference to customer specific Standard Operation Procedures documents (SOPs).

4) TEMPERATURE MAPPING

Offered for customers wishing to verify actual equipment performance as installed. This is also available for non-PHCbi equipment.

5) FACTORY ACCEPTANCE TESTING (FAT)

In-depth factory acceptance testing covers alarms, temperature and CO_2 stability, and temperature recovery. This service can be customised to SOPs.

PHCbi va	ılidatioı	n serv	ices b	y mode	el	
	Temp.	co ₂	02	%RH	Lighting (Lux/Par)	Pressure
Validation by Model	✓					
MDF-150°C Freezers	✓					
MDF-86°C Freezers	✓					
MDF-30°C Freezers	✓					
MBR Blood Bank Refrigerators	✓					
MPR Pharmaceutical Refrigerators	✓					
MIR Incubator Series	1					
$MCOCO_2\&O_2/CO_2Incubators$	✓	1	1	1		
MLS Top Loading Autoclaves	✓					1
MLR Environmental Test Chamber	✓			1	1	
CBS Standard LN ₂ Freezers	✓					

THERMAL VALIDATION

We also provide a thermal validation solution specifically designed to conform with new FDA data security guidelines (21 CFR Part 11) and meet international and European cGMP requirements for inspection of pharmaceutical, biotechnology, and medical device (EN285, EN554), manufacturing.

INSTALLATION, CALIBRATION & MAINTENANCE

In order to trace and keep an accurate record of performance of your lab equipment, a regular schedule of calibration and preventive maintenance is required. PHCbi offers the following services:

- Commissioning/Setup/Installation
- Calibration
- Onsite Protocol Execution
- Warranty response
- Factory Acceptance Testing
- Custom Validation Protocols

SPECIFICATIONS CRYOGENIC FREEZERS

Model Number	Cryogenic Freezers						
		MDF-1156-PE	MDF-C2156VAN-PE				
Dimensions							
External dimensions (WxDxH) 1]	mm	1400 x 800 x 945	1730 x 765 x 1010				
Internal dimensions (WxDxH)	mm	500 x 450 x 572	760 x 495 x 615				
Volume	litres	128	231				
Capacity	2" boxes	81	150				
Net weight (approx)	kg	265	318				
Performance							
Cooling performance 2)	°C	-152	-150				
Temperature setting range	°C	-125 ~ -155	-125 ~ -152				
Temperature control range 2)	°C	-130 ~ -152	-125 ~ -150				
Control							
Controller		Microprocessor, non-volatile memory	Microprocessor non-volatile memory				
Display		LED	LCD				
Temperature sensor		Pt-100	Pt-1000				
Refrigeration							
Refrigeration system		Cascade	Cascade with auto-cascade low-stage				
High-stage compressor	W	1100	1100				
High-stage refrigerant		HFC	HFC				
Low-stage compressor	W	1100	1100				
Low-stage refrigerant		HFC mixed	HFC mixed				
Insulation material		PUF	PUF / VIP PLUS				
Insulation thickness	mm	175	135				
Construction							
Exterior material		Painted steel	Painted steel				
Interior material		Aluminium	Aluminium				
Outer door lock		Y	Y				
Inner door/lid	qty	1	2				
Max. load - total	kg	300	207				
Access port	qty	1	1				
- position	909	Left	Right				
- diameter	Ø mm	40	40				
Casters	qty	6 (2 levelling feet)	6 (3 levelling feet)				
Alarms		Remote Alarm, V = Visual Alarm, B = Buzzer Alarm)	o (o tovetting root)				
Power failure		V-B-R	V-B-R				
High temperature		V-B-R	V-B-R				
Low temperature		-	V-B-R				
Filter		V-B	V-B				
Door open		-	V-B				
Electrical and Noise Level			, 5				
		230V 50Hz single phase	230V 50Hz single phase				
	dB(A)	61	51				
Power Supply		0 1	7				
Power Supply Noise Level ^{3]}	dB(rt)						
Power Supply Noise Level ^{3]} Options	45(1)	CVK-AT2-PW ^{4,5]}	_				
Power Supply Noise Level ³⁾ Options Liquid CO ₂ back-up	ub(t)	CVK-AT2-PW ^{4,5)}	- Supplied as standard				
Power Supply Noise Level ³⁾ Options Liquid CO ₂ back-up Liquid N ₂ back-up	35(1)	CVK-AT2-PW ^{4,5]}	- Supplied as standard				
Power Supply Noise Level ³⁾ Options Liquid CO ₂ back-up Liquid N ₂ back-up Temperature recorders	dSvy	CVK-ATN2-PW ⁴⁾					
Power Supply Noise Level ³⁾ Options Liquid CO ₂ back-up Liquid N ₂ back-up Temperature recorders - Continuous strip type		CVK-ATN2-PW ⁴⁾ MTR-155H-PW	MTR-155H-PW				
Power Supply Noise Level ³⁾ Options Liquid CO ₂ back-up Liquid N ₂ back-up Temperature recorders		CVK-ATN2-PW ⁴⁾					

Exterior dimensions of main cabinet only, excluding handle and other external projections
 See dimensions drawings on website for full details

2) Air temperature measured at freezer centre, ambient temperature +30°C, no load

3) Nominal value. Background noise 20dB

4) Requires recorder MTR-155H-PW

5) CVK-A-PW may also be used

			Isothermal -190	°C Dry Storage Freezer	S	
Model Number		V-1500AB	V-3000AB	V-3000ABEH	V-5000AB	V-5000ABEH
Liquid nitrogen capacity	litres	30	70	89	93	140
Dimensions						
External dimensions (W x D x H)	mm	660 x 939 x 1143	939 x 1219 x 1206	939 x 1219 x 1473	1219 x 1371x 1320	1219 x 1371 x 1473
Usable interior height	mm	736	736	940	736	864
Usable interior diameter	mm	534	787	787	1016	1016
Weight empty	kg	148	272	295	425	453
Weight full	kg	174	327	367	500	566
Maximum capacity						
Max. vial capacity (2ml)**		9100	22100	25500	40300	46500
Max. blood bag capacity (50ml)**		434	1120	1280	1936	2208

^{**} Capacity is subject to rack type

			Isothermal Carou	sel	
Model Number		V-3000AB/C	V-3000ABEH/C	V-5000AB/C	V-5000ABEH/C
Liquid nitrogen capacity	litres	70	89	93	140
Dimensions					
External dimensions (WxDxH)	mm	939 x 1219 x 1130	939 x 1219 x 1384	1194 x 1372 x 1257	1194 x 1372 x 1384
Usable interior height	mm	686	889	737	813
Usable interior diameter	mm	736	736	978	978
Weight empty	kg	272	288	425	452
Weight full	kg	327	361	499	566
Maximum capacity					
Max. vial capacity (2ml)**		16800	21000	36400	42000
Max. blood bag capacity (50ml)**		852	1136	1722	1968

^{**} Capacity is subject to rack type

Medical Device Directive



PHCbi has become one of the first companies in our industry to introduce Medical Device certification to underline our strong commitment to product design,

quality and safety.

In 2010, PHCbi was awarded certification by TÜV-Süd to manufacture blood bank refrigerators, freezers and incubators as Class IIa Medical Devices according to the directives 93/42/EEC and 2007/47/EC. At the same time our quality systems were updated to the latest ISO9001 and ISO13485 standards.

The use of refrigeration products and cell culture incubators for the preservation and cultivation of cells and tissues for human use in transfusion, regenerative medicine and cell therapy is set to expand.

In anticipation of these developing technologies and possible changes in the regulatory landscape, PHCbi began to introduce Medical Device certified products in 2011. The first models to be certified include the:

- MDF-DU300H, MDF-U55V, MDF-DU502VH, MDF-DU702VH, MDF-U702VX, MDF-DC502VX, MDF-DC700VX, MDF-DU900V-PE
- MDF-U5412H, MDF-U443
- MBR-305GR, MBR-705GR, MBR-1405GR
- MCO-170AIC, MCO-230AIC, MCO-170M





PHC Corporation, Gunma Factory is certified for: Quality management system: ISO9001 Medical devices quality management system: ISO13485

SPECIFICATIONS ULT FREEZERS

	TwinGuard Upright Freezers		Upright Freezers	TwinGuard Chest Freezers		
Model Number		MDF-DU502VX-PE	MDF-DU702VX-PE	MDF-DC500VX-PE	MDF-DC700VX-PE	
Dimensions						
External dimensions (WxDxH) 1]	mm	790 x 882 x 1993	1030 x 882 x 1993	2010 x 845 x 1070	2300 x 845 x 1070	
Internal dimensions (WxDxH)	mm	630 x 600 x 1400	870 x 600 x 1400	1190 x 640 x 756	1480 x 640 x 756	
Volume	litres	528	729	575	715	
Capacity	2" boxes	384	576	416	520	
Net weight (approx)	kg	276	320	328	358	
Performance	g			020	000	
Cooling performance 2)	°C	_	86		86	
Temperature setting range	°C		~ -90		~ -90	
Temperature control range 2]	°C		~ -86		~ -86	
Control	Ü	30	00	30	00	
Controller		Microprocessor non-volatile memory		Microprocessor no	on-volatile memory	
Display		LCD		· · · · · · · · · · · · · · · · · · ·	ch Screen	
Temperature sensor			1000		1000	
Refrigeration		rt-	1000	Pl-	1000	
		la la caracterit	D. J. O. J.		D 10 1:	
Refrigeration system	\\/	· · · · · · · · · · · · · · · · · · ·	Dual-Cooling	· '	Dual-Cooling	
High-stage compressor	W		1100		1100	
High-stage refrigerant	144	HFC	mixed	HFC	mixed	
Low-stage compressor	W					
Low-stage refrigerant						
Insulation material			IP PLUS		IP PLUS	
Insulation thickness	mm	80		70 / 135		
Construction						
Exterior material		Painted steel		Painte	ed steel	
Interior material		Painted steel		Stainle	ss Steel	
Outer door lock			Y	Y		
Inner door/lid	qty	2 (ins	ulated)	3 (Styr	rofoam)	
Shelves	qty		3		-	
Max. load - per shelf	kg	Ę	50		-	
Max. load - total ^{3]}	kg	415	515		-	
Vacuum release port		2 (1 automat	ic, 1 manual)		-	
Access port	qty		3		1	
- position		Back x 1 /	bottom x 2	Ba	ack	
- diameter	Ø mm	1	7	17		
Casters	qty	4 (2 leve	lling feet)	6 (3 leve	lling feet)	
Alarms			ual Alarm, B = Buzzer Alarm)			
Power failure			3-R	V-I	B-R	
High temperature		V-I	B-R	V-I	B-R	
Low temperature			B-R	V-B-R		
Filter			ss design	Filterless design		
Door open			-B		-B	
Electrical and Noise Level						
Power Supply		230V 50Hz «	single phase	230V 50Hz	single phase	
Noise Level 4)	dB(A)		52		52	
Options	3500				·-	
Liquid CO ₂ back-up		MDE-I	JB7-PW	MDE I	JB5-PW	
Liquid N ₂ back-up			-		- -	
Temperature recorders						
- Circular type		MTD	95C_DE	MTD	85C-PE	
- Chart paper		MTR-G85C-PE				
		RP-G85-PW ⁸⁾			85-PW	
- Ink pen		PG-R-PW MTR-85H-PW			R-PW	
- Continuous strip type					85H-PW	
- Chart paper			5-PW ⁸⁾		85-PW	
- Ink pen			FP-PW		FP-PW	
- Recorder housing			3085-PW		3085-PW	
Drawers	qty		-		-	
Small inner door kit	set of 2		-		-	
Small inner door kit	set of 5	MDF-5ID5-PW	MDF-7ID5-PW		-	
Small inner door kit	set of 4	MDF-5ID4-PW 6]	MDF-7ID4-PW 7]		-	

Notes:

1] Exterior dimensions of main cabinet only, excluding handle and other external projections - See dimensions drawings on website for full details

2] Air temperature measured at freezer centre, ambient temperature +30°C, no load

Max. load is the total of the load distributed over all shelves (3) and chamber bottom surface. The weight is the maximum load for chamber inside and excludes load on casters equipped with product.

VIP ECQ Upr	ight Freezers	VIP Upright Freezers	VIP Chest Freezers
MDF-DU502VH-PE	MDF-DU702VH-PE	MDF-DU900V-PE	MDF-C8V1-PE
790 x 870 x 1990	1030 x 882 x 1993	1150 x 870 x 1990	550 x 685 x 945
630 x 600 x 1400	870 x 600 x 1400	1010 x 600 x 1400	405 x 490 x 425
528	729	845	84
384	576	672	42
246	278	372	67
_	86	-86	-80
	~ -90	-50 ~ -90	-55~-90
	~ -86	-50 ~ -86	-60 ~ -80
	on-volatile memory	Microprocessor non-volatile memory	Microprocessor non-volatile memory
LCD Tou	ch Screen	LCD Touch Screen	LED
Pt-	1000	Pt-1000	Pt-1000
Cas	cade	Cascade	Auto-cascade
	50	1100	-
	IC	HFC	
	50	1100	400
	IC	HFC	HFC mixed
	IP PLUS	PUF / VIP PLUS	PUF / VIP PLUS
	30	FOI / VIF FLOS	70
	ed steel	Painted steel	Painted steel
	ed steel	Painted steel	Painted steel
	Y	Υ	Y
2 (ins	ulated)	2 (insulated)	1
	3	3	-
	50	50	-
415	515	150	100
2 (1 automat	ic, 1 manual)	Υ	
	3	2	2
Back x 1 /	bottom x 2	Back/bottom	Back/bottom
1	7	17	17
4 (2 leve	lling feet)	4 (2 levelling feet)	4 (2 levelling feet)
V	3-R	V-B-R	V-B-R
	3-R	V-B-R	V-B-R
	3-K 3-R	V-B-R	V-B-R
	-B	V-B	Filterless design
	-B	V-B	
V	-b	V-D	
230V 50Hz	single phase	230V 50Hz single phase	230V 50Hz single phase
	52	52	47
	IDZ DW	MRE US / DW	0/// 1/0/ 5//
	JB7-PW	MDF-UB6-PW	CVK-UB4-PW
	-	-	CVK-UBN2-PW
MTR-G	85C-PE	MTR-G85C-PE	MTR-G85C-PE
	5-PW ⁸⁾	RP-G85-PW	RP-G85-PW
	R-PW	PG-R-PW	PG-R-PW
	35H-PW	MTR-85H-PW	MTR-85H-PW
	5-PW ⁸⁾	RP-85-PW	RP-85-PW
	FP-PW	DF-38FP-PW	DF-38FP-PW
	FP-PW 3085-PW	MDF-S3085-PW	MDF-S3085-PW
	- -	MDF-53080-PW	MDF-53080-PW
	-	- MDF-9ID-PW (max 2) ^{5]}	-
MDF-5ID5-PW	MDF-7ID5-PW		-
MDF-5ID4-PW ⁶]	MDF-7ID4-PW 71	-	_
0104 1 11			

Installation of small inner door kit may affect usable storage capacity.
 Usable storage capacity will be 320 x 2" boxes with installation of MDF-5ID5-PW and additional shelf.
 Usable storage capacity will be 480 x 2" boxes with installation of MDF-7ID5-PW and additional shelf.
 Requires sensor cover MTR-DU700SF-PW.

SPECIFICATIONS BIOMEDICAL FREEZERS

		Biomedical ECO -40°C Plasma Freezer	Biomedical -40°C Plasma Freezer
Model Number		MDF-U5412H-PE	MDF-U443-PE
Dimensions		INDI SOMETIME	
External dimensions (WxDxH) 1)	mm	804 x 772 x 1802	800 x 832 x 1810
Internal dimensions (WxDxH)	mm	658 x 607 x 1272	640 x 615 x 1090
Volume	litres	482, 280 FFP packs (300ml)	426 , 300 FFP packs (300ml)
Capacity	2" boxes	224	256
Net weight (approx)	kg	134	230
Performance	ky	134	213
Cooling performance 2)	°C	-40 ²¹	-40 ³
Temperature setting range	°C	-18 ~ -45	-15 ~ -44
Temperature control range ²	°C	-20 ~ -40 ²⁾	-15 ~ -4 ³¹
Control	السيساء		
Controller		Microprocessor non-volatile memory	Microprocessor non-volatile memory
Display	4	LED	LED
Temperature sensor		Thermistor	Thermistor
Refrigeration		Hiermistor	THE THIS CO.
Cooling method		Direct	Cascade + forced air circulation
Compressor	W	400	H:400/L:750
Refrigerant	VV	HFC	H:400/L:750
	W		PUF
Insulation material		PUF	
Insulation thickness	mm	70	80
Construction		Different stand	District
Exterior material	4	Painted steel	Painted steel
Interior material	4	Stainless steel	Stainless steel
Outer door	4	2	1
Outer door lock	qty	Y (C - 1)	Y
Shelves	qty	4 (fixed)	5
Containers / baskets	kg	4/6/0	-
Max. load per shelf / container / basket	t kg	30	50
Max. load - total	4	100	200
Access port	qty	1	1
- position	4	Back	Left
- diameter	Ø mm	30	40
Interior fluorecent lamp	4	-	Y
Casters	qty	4 (2 levelling feet)	4 (2 levelling feet)
Alarms			(R = Remote Alarm, V = Visual Alarm, B = Buzzer Alarm)
Power failure		V-B-R	V-B-R
High temperature		V-B-R	V-B-R
Low temperature		V-B-R	V-B-R
Filter			V-B
Door open			V-B
Electrical and Noise Level			
Power Supply		230V 50Hz single phase	230V 50Hz single phase
Noise Level 5]	dB(A)	42	51
Options			
Storage systems			
Temperature recorders			
Circular type		MTR-G85C-PE	-
* 1		RP-G85-PW	-
Chart paper		PG-R-PW	-
Chart paper Ink pen			
Ink pen	-	MPR-S7-PW	_
Ink pen Recorder housing		MPR-S7-PW MTR-4015I H-PF	
Ink pen Recorder housing Continuous strip type		MTR-4015LH-PE	- MTR-4015LH-PE (-40 ~ +14°C range) or MTR-85H (-100 ~ +50°C range)
Ink pen Recorder housing Continuous strip type Chart paper		MTR-4015LH-PE RP-40-PW	RP-40-PW ⁸⁾ or RP-G85-PW ⁹⁾
Ink pen Recorder housing Continuous strip type Chart paper Ink pen		MTR-4015LH-PE RP-40-PW -	RP-40-PW ⁸¹ or RP-G85-PW ⁹¹ DF-38FP-PW ⁹¹
Ink pen Recorder housing Continuous strip type Chart paper		MTR-4015LH-PE RP-40-PW	RP-40-PW 8) or RP-G85-PW 9)

Notes:

1) Exterior dimensions of main cabinet only, excluding handle and other external projections - See dimensions drawings on website for full details

2) Air temperature measured at freezer centre, ambient temperature +30°C, no load

3) Air temperature measured at freezer centre, ambient temperature +35°C, no load

4) Remote alarm comes with optional power failure alarm MPR-48B1-PW

⁵⁾ Nominal value - Background noise 20dB 6) Requires MPR-48B1-PW 7) Defrost method: Cyclical defrost [Ref] / Manual [Frz] 8) For use with MTR-4015LH-PE 9) For use with MTR-85H-PW

	Biomedical ECC		MPR Pharmaceutical Refrigerators with Freez		
MDF-731M-PE	MDF-MU300H-PE	MDF-MU500H-PE	MPR-715F-PE		
770 x 830 x 1955	610 x 598 x 1620	800 x 772 x 1802	900 x 715 x 1910		
650 x 700 x 1520	490 x 486 x 1290	658 x 607 x 1272	810 x 615 x 1894 (Ref), 770 x 552 x 422 (Frz)		
690	274	482	415/176 (Ref/Frz)		
384	150	224			
152	76	124	168		
-30 ^{2]}	2	0 2)	+5 / -30		
-18 ~ -35		~ -35			
-16 ~ -35 -20~ -30 ²		~ -30 ²⁾	+2 to +14/ -35 to -15		
-20~ -30 -/	-20 ~	-30 -7	+2 to +14/ -30 to -20		
Microprocessor, non-volatile memory		on-volatile memory	Microprocessor, non-volatile memory		
LED	LI	ED	LED		
Thermistor	Ther	mistor	Thermistor		
Direct	Die	rect	Fan forced air circulation (Ref) / Direct cooling (Fr		
400	Dii		, an ioreca an encutation (net) / Direct cooling (i)		
HFC	250 (inver	ter control)	HFC		
PUF	H	IC	PUF		
60	60	70	40 / 60		
Painted steel	Painted steel	Painted steel	Painted Steel		
Painted steel	ABS resin	Styrol resin	Painted Steet (Ref/Frz)		
1	1	2			
Y	Y	Y	4, glass window (2) Y, 2		
4 (fixed)		4 (fixed)			
	4 (fixed)		3 (Ref) / 2 (Frz)		
Optional 50	4/0/1	4/6/0	-		
	30	U:30/L:20	25 / 15 (Ref/Frz)		
200	80	100	105		
1	1	1	2		
Left	Left	Back	Back		
30	3	30	30		
		-	LED		
4 (2 levelling feet)	4 (2 leve	lling feet)	4		
V-B-R	V-B-R (Optional)	V-B-R		
V-B-R		-(R4)	V-B-R		
V-B-R		-(R4)	V-B-R		
V-B			-		
		-	V-B		
230V 50Hz single phase	230V 50Hz s	single phase	230V 50Hz single phase		
42		10	43		
MDE TORCO CINI C + (0					
MDF-T07SC-SW, Set of 2 containers MDF-T07ST-SW, Set of 3 shelves		-	-		
MTR-G85C-SE	MTR-G	85C-PE	MTR-G3504C-PE		
RP-G85-SW		85-PW	RP-G3504-PW		
PG-R-SW		R-PW	PG-RB-PW		
MPR-S7-SW	MPR-S470T-PW	MPR-S7-PW	-		
MTR-4015LH-PE		15LH-PE	MTR-0621LH-PE (Ref) / MTR-4015LH-PE (Frz		
RP-40-SW		0-PW	RP-06-PW (Ref) / RP-40-PW (Frz)		
-		-	- RP-00-PW (Rel) / RP-40-PW (F12)		
			MPR-S30-PW		
MPR-S30-SW	_	MPR-S30-PW	MPR_< (II-PW		

SPECIFICATIONS MPR PHARMACEUTICAL REFRIGERATORS

			MPR Pharmaceutic		
Model Number		MPR-721-PE	MPR-721R-PE	MPR-1411-PE	MPR-1411R-PI
Dimensions					
External dimensions (WxDxH) 1]	mm	770 x 830	x 1955	1440 x 8	30 x 1950
Internal dimensions (WxDxH)	mm	650 x 710	x 1500	1320 x 7	10 x 1500
Volume	litres	684	671	1364	1359
Net weight (approx)	kg	174	193	248	287
Capacity					
Performance					
Temperature setting range	°C	2 ~ 2	23	2 ~	- 23
Control					
Controller		Micropro	cessor	Micropr	ocessor
Display		LEC)	LI	ED
Temperature recorder					
Temperature sensor		Thermi	istor	Therr	mistor
Refrigeration					
Cooling method		Forced cool air	circulation	Forced cool a	air circulation
Defrost method		Forced type (cycle defr	ost), fully automatic	Forced type (cycle de	frost), fully automatic
Refrigerant		HFC			FC
Insulation		PUF			UF
Construction					
Exterior material		Painted steel		Painte	d steel
Interior material		Painted steel			ed steel
Outer doors	qty	1 door, double pane glass, self closing		2 doors, double pane glass, self clos	
Outer door lock	17	Y			Y
Inner door	qty				
Shelves	qty	4 wire shelves,		8 wire shelves,	
	7-7	polyethylene-coated		polyethylene-coated	
Drawers	qty	1 7 7	5 coated steel	1 7 7	10 coated stee
			drawers		drawers
Max. load - per shelf/drawer	kg	50	40	40	40
Max. load - total	kg	200	200	320	400
Access port	qty	3			3
- position	17	Left/righ	nt/ton		ght/top
- diameter	Ø mm	30	•	30	
Casters	qty	4			4
Interior light	7-7	Fluores	cent	Fluorescent	
Alarms		(R = Remote Alarm, V = Visual Ala		T tuoi	
Power failure		V-B-R (Op		V_R_D (Optional)
High temperature		V-B-1(10)			
Low temperature		V-B-		V-B-R V-B-R	
Door open		V-B-			-B
Electrical and Noise Level		V-D	, 	V	
Power Supply		230V 50Hz sir	oglo phaco	2201/ 5011-	single phase
Noise Level ²	dB(A)	2307 3002 511			ingte priase
Options	35(71)	41			· <u> </u>
Temperature recorders					
Temperature chart recorder		MTR-0621	I H_DF	MTD 0/	21LH-PE
- chart paper		M1R-0621			
- recorder housing					6-PW
Circular type		MPR-S3			630-PW
- chart paper		MTR-G04			04C-PE
		RP-G04			04-PW
- Ink pen		PG-R-			R-PW
- recorder housing External mounting power		MPR-S7			S7-PW
		MPR-48B-P	MALINE DISI	MPR-48B	

Notes:

1] Exterior dimensions of main cabinet only, excluding handle and other external projections

- See dimensions drawings on website for full details

2] Nominal value - Background noise 20dB

3] Remote alarm comes with optional power failure alarm MPR-48B1-PW

		IncuSafe Multigas Incubators				
Model Number		MCO-170M-PE	MCO-170MUV-PE	MCO-170MUVH-PE		
External Dimensions (W x D x H 1)	mm	1100 1701112	620 x 710 x 905	1100 17011011112		
Internal Dimensions (W x D x H)	mm		490 x 523 x 665			
Volume	liters		161			
Net Weight	kg		79			
Performance	kg		,,,			
	°C		AT +5 ~ +50, ±0.1			
Temperature Control Range & Fluctuation						
Temperature Uniformity 2)	°C		±0.25			
CO ₂ Control Range & Fluctuation ³)	%	0 ~ 20, ±0.15				
O ₂ control range & Fluctuation ⁴⁾	%	1 -18 and 22 - 80, ±0.2				
Humidity Level & Fluctuation	%RH	95, ±5				
Control						
Temperature Sensor		Thermistor				
CO ₂ Sensor		Dual IR				
O ₂ Sensor			Stabilized Zirconia Sensor			
Display		LCD Touch Screen				
Construction						
Exterior Material		F	Painted Steel (rear cover not painte	d)		
Interior Material		Stainless Steel Copper-Enriched Alloy				
Insulation Material			Extruded polystyrene			
Heating Method		Direct Heat & Air Jacket System				
Outer Door	qty	Direct neat & All Jacket System 1				
Outer Door Lock	447	Optional	Optional	Standard		
Field Reversible Door		орионас	Standard	Standard		
Inner Doors	-4	4 gastight - made of tempered glass				
	qty					
Shelves (M. D. H.)	qty	3 x Stainless Steel Copper-enriched Alloy				
Shelf Dimensions (W x D x H)	mm		470 x 450 x 12			
Max. Load per Shelf	kg		7			
Max. Shelf Capacity	qty		10			
Access Port	qty		1			
Access Port Position			Rear Upper Left			
Access Port Diameter	Ø mm		30			
Alarms		(R = Remote Alarm, V =	Visual Alarm, B = Buzzer Alarm)			
Power Failure			R			
Out of Temperature Setting			V-B-R			
High Temperature			V-B-R			
Out of CO ₂ Setting			V-B-R			
Out of O ₂ setting			V-B-R			
Door open			V-B			
Electrical and Noise Level						
Power Supply	V		230			
Frequency	Hz		50			
Noise Level ^{5]}	dB		25			
Options						
SafeCell UV System		MCO-170UVS-PE6]	Standard	Standard		
H ₂ O ₂ Decontamination Board		MC0-1700VS-PE ⁶⁾	MCO-170HB-PE ⁶⁾	Standard		
L L						
Electric Door Lock with Password		MCO-170EL-PW ⁶	MCO-170EL-PW ⁶	Standard		
H ₂ O ₂ Vapour Generator			MCO-HP-PW ⁶			
H ₂ O ₂ Reagent, pack of 6 bottles			MCO-H2O2-PE			
Multiple Inner Doors			Standard			
CO ₂ Gas Pressure Regulator		MCO-100L-PW				
N ₂ Gas Pressure Regulator		MCO-100L-PW				
Automatic CO ₂ Cylinder Changeover System		MCO-21GC-PW				
Semi-automatic one point Gas Calibration Kit		MCO-SG-PW				
InCu saFe® Shelf		MCO-170ST-PW				
InCu saFe® Half Tray System			MCO-25ST-PW			
Double Stacking Bracket*			MCO-170PS-PW			
Stacking Plate*			MCO-170SB-PW			
otasting i tate						
Roller Base		MCO-170RB-PW				
Roller Base Optional communication systems 71						

^{1]} Exterior dimensions of main cabinet only, excluding handle and other external projections 2,3 & 4) Ambient temperature 23°C, setting 37°C, CO $_2$ 5%, O $_2$ 5%, no load

⁵⁾ Nominal value - Background noise 20dB 61 Requires MC0-170HB-PE, MC0-170EL-PW, MC0-HP-PW and SafeCell UV option for $\rm H_2O_2$ decontamination 7] Can only be fitted with one communications interface.

SPECIFICATIONS INCUSAFE CO₂ & MULTIGAS INCUBATORS

			IncuSafe CO ₂ Incubators	
Model Number		MCO-170AIC-PE	MCO-170AICUV-PE	MCO-170AICUVH-PE
External Dimensions (W x D x H 1)	mm		620 x 730 x 900	
Internal Dimensions (W x D x H)	mm		490 x 523 x 665	
Volume	liters		165	
Net Weight	kg	80		
Performance				
Temperature Control Range & Fluctuation	°C		AT +5 ~ +50, ±0.1	
Temperature Uniformity ²)	°C		±0.25	
CO ₂ Control Range & Fluctuation ³)	%		0 ~ 20, ±0.15	
Humidity Level & Fluctuation	%RH		95, ±5	
Control				
Temperature Sensor			Thermistor	
CO ₂ Sensor			Dual IR	
Display			LCD Touch Screen	
Construction				
Exterior Material			Painted Steel (rear cover not painted)	
Interior Material			Stainless Steel Copper-Enriched Alloy	
Insulation Material			Extruded polystyrene	
Heating Method			Direct Heat & Air Jacket System	
Outer Door	qty		1	
Outer Door Lock		Optional	Optional	Standard
Field Reversible Door			Standard	
Inner Doors	qty		1 gastight - made of tempered glass	
Shelves	qty	4 x Stainless Steel Copper-enriched Alloy		
Shelf Dimensions (W x D x H)	mm	470 x 450 x 12		
Max. Load per Shelf	kg		7	
Max. Shelf Capacity	qty		10	
Access Port	qty		1	
Access Port Position			Rear Upper Left	
Access Port Diameter	Ømm		30	
Alarms		(R = F	Remote Alarm, V = Visual Alarm, B = Buzze	er Alarm)
Power Failure			R	
Out of Temperature Setting			V-B-R	
High Temperature			V-B-R	
Out of CO ₂ Setting			V-B-R	
Water level		-		
Door open			V-B	
Electrical and Noise Level				
Power Supply	V	230		
Frequency	Hz	50		
Noise Level ^{5]}	dB	29		
Options				
SafeCell UV System		MCO-170UVS-PE6	Standard	Standard
H ₂ O ₂ Decontamination Board		MCO-170HB-PE6	MC0-170HB-PE ^{6]}	Standard
Electric Door Lock with Password		MCO-170EL-PW ^{6]}	MC0-170EL-PW ⁶⁾	Standard
H ₂ O ₂ Vapour Generator			MCO-HP-PW ^{6]}	
H ₂ O ₂ Reagent, pack of 6 bottles		MCO-H202-PE		
Multiple Inner Doors		MCO-170ID-PW		
CO ₂ Gas Pressure Regulator		MCO-100L-PW		
N ₂ Gas Pressure Regulator		-		
Automatic CO ₂ Cylinder Changeover System		MCO-21GC-PW		
Semi-automatic one point Gas Calibration Kit		MCO-SG-PW		
InCu saFe® Shelf		MCO-170ST-PW		
InCu saFe® Half Tray System		MCO-25ST-PW		
Double Stacking Bracket*		MCO-170PS-PW		
Stacking Plate*		MCO-170SB-PW		
Roller Base		MCO-170RB-PW		
Roller bottle rack mounting kit		-		
Automatic water supply system kit		-		
Optional communication systems 71				
Analogue interface (4-20mA)			MCO-420MA-PW	

	IncuSafe CO ₂ Incubators	
MCO-230AIC-PE	MCO-230AICUV-PE	MCO-230AICUVH-PE
	770 x 730 x 905	
	643 x 523 x 700	
	230	
	90	
	AT +5 ~ +50, ±0.1	
	±0.25	
	0 ~ 20, ±0.15 95, ±5	
	70, ±0	
	Thermistor	
	Dual IR	
	LCD touch screen	
	nted Steel (rear cover not paint	
Stail	nless Steel Copper-Enriched A	Alloy
	Extruded polystyrene Direct Heat & Air Jacket Systen	
	1	
Optional	Optional	Standard
ориони	Standard	Standard
1 g:	astight - made of tempered gla	ass
	ainless Steel Copper-enriched	
	620 x 450 x 12	
	7	
	10	
	1	
	Rear Upper Left	
	30	
	R	
	V-B-R	
	V-B-R	
	V-B-R	
	-	
	V-B	
	230	
	50	
	25	
MCO-170UVS-PE ^{6]}	Standard	Standard
MCO-170HB-PE ^{6]}	MC0-170HB-PE ^{6]}	Standard
MC0-170EL-PW ⁶⁾	MCO-170EL-PW 6)	Standard
	MCO-HP-PW 63	
	MC0-H202-PE	
	-	
	MCO-100L-PW	
	- MCO 21CC DW	
	MCO-21GC-PW	
	MCO-SG-PW MCO-230ST-PW	
	MCO-35ST-PW	
	MCO-170PS-PW	
	MCO-230SB-PW	
	MCO-230RB-PW	
	-	
	-	
	MCO-420MA-PW	

IncuSafe Reach In CO ₂ Incubator
MCO-80IC-PE
986 x 853 x 2040
806 x 693 x 1524 851
275
2/3
AT +5 to 50 (AT; 20 to 35)
±0.5
0 ~ 20, ±0.15
Normal mode; >80% R.H., High mode; > 90% R.H.
Thermistor
IR
LED
Painted steel
SS copper alloyed
PUF
N (laminar airflow)
1 double paned glass N
γ
Y Option
5
30
150
5
2
Left and right hand side
40
R
V-B-R
V-B-R
V-B-R
V
230
50
33
MCO-80UVS-PE
-
•
•
-
MCO-80ID-PW (5 small doors)
MCO-100L-PW
MCO-80GC-PW
-
MCO-80ST-PW
<u> </u>
-
- MCO ONDRS DW
MCO-80RBS-PW MCO-80AS-PW
MICO-00A3-FVV
MCO-420MA-PW
IVICU-4/UIVIA-FVV

Models: MIR-H163-PE | MIR-H263-PE

		MIR Heated Incubators			
Model Number		MIR-H163-PE	MIR-H263-PE		
External Dimensions (W x D x H 1)	mm	580 x 595 x 820	730 x 645 x 870		
Internal Dimensions (W x D x H)	mm	450 x 460 x 450	600 x 510 x 500		
Volume	liters	93	153		
Net Weight	kg	50	67		
Performance					
Temperature control range		Ambient tem	p +5 ~ +80		
Fluctuation		±0.2 (<-60) ~ ± 0.5 (60 ~ 80)			
Temperature uniformity		±1			
Control					
Temperature sensor		Thermistor			
Display		LED			
Construction					
Exterior material		Painted steel			
Interior material		SS SUS-304			
Insulation material		Glass fibre			
Outer door	qty	1			
Inner door	qty	1			
Shelves	qty	2	3		
Max. load per shelf	kg	15	15		
Max. total load	kg	30	30		
Alarms		(R = Remote Alarm, V = Visual Alarm, B = Buzzer Alarm)			
Out of temperature setting		V-B			
High temperature		V-B			
Electrical and Noise Level					
Power Supply	V	230			
Frequency	Hz	50			

Appearance and specifications are subject to change without notice.

Notes:
1) Exterior dimensions of main cabinet only, excluding handle and other external projections - See dimensions drawings on website for full details

		MIR Cooled Incubators			
Model Number		MIR-154-PE	MIR-254-PE	MIR-554-PE	
External Dimensions (W x D x H 1)	mm	700 x 580 x 1018	700 x 580 x 1618	800 x 832 x 1810	
Internal Dimensions (W x D x H)	mm	620 x 368 x 555	620 x 368 x 1088	640 x 550 x 1160	
Volume	liters	123	238	406	
Net Weight	kg	78	108	195	
Performance					
Temp control range and fluctuation	°C	-10 ~ +60 (AT; +5 ~ +35, no load), ±0.2 with Heater PID control (SV 50), ±1.5 with Compressor control (SV 5) PID control: 7°C above AT for MIR-154/254; 10°C above AT for MIR-554			
Temperature uniformity	°C	±0.5 SV (35)			
Performance ambient temperature	°C	20, no load			
Control					
Temperature Sensor			Thermistor		
Refrigeration					
Insulation material			PUF		
Insulation thickness	mm	40	40	80	
Compressor		150	250	250	
Refrigerant		R-134a	R-404A	R-404A	
Cooling method		Forced air circulation			
Construction					
Exterior material		Painted steel			
Interior material		SS SUS-304			
Outer door	qty	1			
Outer door lock			MIR-LP option	Y	
Reversible door		Υ	Υ	N	
Inner door	qty	N	N	2 small inner doors (MIR-55ID option) MIR-LP option	
Shelves	qty	3	5	5	
Max. load per shelf	kg	20	20	50	
Max. total load	kg	61	100	250	
Access port	qty	1	1	2	
- position		left side	left side	left and right side	
- diameter	Ømm		40		
Interior fluorescent lamp			1, 15, with MIR-L15-PE 2) option	1	
Alarms		(R = Rem	note Alarm, V = Visual Alarm, B = B		
Power failure		-	_	R	
High temperature			V-B-R		
Low temperature		V-B-R			
Door open		V-B			
Electrical and noise level					
Power supply			230		
Frequency		50			
Noise level ³⁾		41	44	45	
Options			<u> </u>		
Stacking kit		MIR-S154SB-PW	-	-	
Door padlock bracket		MIR-LP-PW	MIR-LP-PW	-	
Additional illumination kit		MIR-L15-PE	MIR-L15-PE	MIR-L15-PE	
Inner doors		-	-	MIR-55ID-PW	
Door window blanking plate		MIR-154BP-PW	MIR-254BP-PW	-	

Appearance and specifications are subject to change without notice.

Notes:

1] Exterior dimensions of main cabinet only, excluding handle and other external projections - See dimensions drawings on website for full details

2] MIR-L15-PE operates between +2°C and +50°C

3] Nominal value. Background noise 20dB



